

Cisco Nexus 5600 Series Switch with 2000 Series Fabric Extenders NX-OS 7.2(1)

Security Target

Version 1.0

June 3, 2016



Table of Contents

1	SEC	CURI	TY TARGET INTRODUCTION8	
	1.1	ST	and TOE Reference	8
	1.2	TO	E Overview	8
	1.2	2.1	TOE Product Type	9
	1.2	2.2	Supported non-TOE Hardware/ Software/ Firmware	
	1.3	TO	E DESCRIPTION	
	1.4	TO	E Evaluated Configuration	12
			vsical Scope of the TOE	
	1.6	Log	gical Scope of the TOE	14
	1.6	3.1 ·	Security Audit	14
	1.6	5.2	Cryptographic Support	14
	1.6	3.3	Full Residual Information Protection	15
	1.6	3.4	Identification and authentication	15
	1.6	3.5	Information Flow Control	15
	1.6	6.6	Security Management	16
	1.6	3.7	Protection of the TSF	17
	1.6	8.6	TOE Access	
	1.6	6.9	Trusted path/Channels	17
	1.7	Exc	cluded Functionality	18
2			ance Claims	
			mmon Criteria Conformance Claim	
			tection Profile Conformance	19
3			TY PROBLEM DEFINITION	
			umptions	
			eats	
			ganizational Security Policies	21
4			TY OBJECTIVES	22
			urity Objectives for the TOE	
5			urity Objectives for the Environment	22
)			TY REQUIREMENTS24 ended TOE Security Functional Components	24
	5.1		Cryptographic Support (FCS)	
			Cryptographic Protocols (FCS_SSH_EXT)	
	5.1		Identification and authentication (FIA)	
	5.1		Protection of Administrator Passwords (FPT_APW_EXT)	
	5.2		relations	
	5.3		E Security Functional Requirements	
			Rs	
	<i>5</i> .∓ 5.4		Security audit (FAU)	32 32
	5.4		Cryptographic Support (FCS)	
	5.4		User data protection (FDP)	
	5.4		Identification and authentication (FIA)	
	J. T		140 Harris and additionation (1 1/1)	50

	5.4.5	Security Management (FMT)		. 37
	5.4.6	Protection of the TSF (FPT)		
	5.4.7	TOE Access (FTA)		
	5.4.8	Trusted Path/Channels (FTP)		. 39
4		DE SFR Hierarchies and Dependencies		
4	5.6 Ex	tended TOE Security Functional Components Definition		. 41
	5.6.1	Security Assurance Requirements Rationale		. 42
4		surance Measures		
6	TOE Su	ımmary Specification	45	
6	6.1 TC	DE Security Functional Requirement Measures		. 45
6	6.2 TO	DE Bypass and interference/logical tampering Protection Measures		. 55
6	6.3 Ra	tionale for requirements/TOE Objectives		. 56
6	6.4 Ra	tionale for TOE Security Objectives		. 56
6	6.5 Se	curity objectives rationale		. 59
	6.5.1	Tracing of security objectives to SPD		. 59
	6.5.2	Justification of tracing		. 60
7	Annex .	A: Key Zeroization		
7	7.1 Ke	y Zeroization		. 62
8	Annex	B: References	63	

List of Tables

Table 1 Acronyms	5
TABLE 2 TERMINOLOGY	6
TABLE 3 ST AND TOE IDENTIFICATION	8
TABLE 4 IT ENVIRONMENT COMPONENTS	10
Table 5: Hardware Models and Specifications	11
TABLE 6 FIPS REFERENCES	
TABLE 7 TOE PROVIDED CRYPTOGRAPHY	15
TABLE 8 EXCLUDED FUNCTIONALITY	18
TABLE 9 TOE ASSUMPTIONS	20
Table 10 Threats	
TABLE 11 ORGANIZATIONAL SECURITY POLICIES	21
TABLE 12 SECURITY OBJECTIVES FOR THE TOE	22
TABLE 13 SECURITY OBJECTIVES FOR THE ENVIRONMENT	
TABLE 14 EXTENDED TOE SECURITY FUNCTIONAL REQUIREMENTS	
TABLE 15 SECURITY FUNCTIONAL REQUIREMENTS	
Table 16 Auditable Events	
TABLE 17 CRYPTOGRAPHIC KEY GENERATION	
TABLE 18 CRYPTOGRAPHIC OPERATIONS	33
TABLE 19: TSF MANAGEMENT SFP	
TABLE 20: ROLES AND OPERATIONS ON TSF DATA	
TABLE 21: TOE SECURITY FUNCTIONAL REQUIREMENTS DEPENDENCY RATIONALE	
TABLE 22 EXTENDED COMPONENTS RATIONALE	
TABLE 23: ASSURANCE MEASURES FOR EAL2	_
Table 24 How TOE SFRs are Met	
TABLE 25: SFR/OBJECTIVES MAPPINGS	
TABLE 26 SFR TRACING JUSTIFICATION	
TABLE 27 TRACING OF SECURITY OBJECTIVES TO SPD	
TABLE 28 THREAT AND OSP RATIONALE	
TABLE 29: THREAT/POLICIES/TOE OBJECTIVES RATIONALE	
TABLE 30: TOE KEY ZEROIZATION	
Table 31: References	63
List of Figures	
FIGURE 2 VRFs in a NetworkFIGURE 3 TOE AND ENVIRONMENT	

Acronyms

The following acronyms and abbreviations are common and may be used in this Security Target:

Table 1 Acronyms

Acronyms /	Definition
Abbreviations	
AAA	Administration, Authorization, and Accounting
ACL	Access Control Lists
AES	Advanced Encryption Standard
BRI	Basic Rate Interface
CC	Common Criteria for Information Technology Security Evaluation
CEM	Common Evaluation Methodology for Information Technology Security
CM	Configuration Management
CSU	Channel Service Unit
DHCP	Dynamic Host Configuration Protocol
DSU	Data Service Unit
EAL	Evaluation Assurance Level
EHWIC	Ethernet High-Speed WIC
ESP	Encapsulating Security Payload
GE	Gigabit Ethernet port
ICMP	Internet Control Message Protocol
ISDN	Integrated Services Digital Network
IT	Information Technology
NDPP	Network Device Protection Profile
OS	Operating System
PBKDF2	Password-Based Key Derivation Function version 2
PoE	Power over Ethernet
POP3	Post Office Protocol
PP	Protection Profile
SA	Security Association
SFP	Security Function Policy
SHS	Secure Hash Standard
SIP	Session Initiation Protocol
SSHv2	Secure Shell (version 2)
ST	Security Target
TCP	Transport Control Protocol
TOE	Target of Evaluation
TSC	TSF Scope of Control
TSF	TOE Security Function
TSP	TOE Security Policy
UDP	User datagram protocol
vPC	virtual port channels
VRF	Virtual Routing and Forwarding
WAN	Wide Area Network
	WAN Interface Card
WIC	WAN INTERFACE CARD

Terminology

Table 2 Terminology

Term	Definition
Authorized	Any user which has been assigned to a privilege level that is permitted to perform all TSF-
Administrator	related functions.
Peer switch	Another switch on the network that the TOE interfaces with.
Privilege level	Assigns a user specific management access to the TOE to run specific commands. For NX-OS privilege levels in IOS can be mapped to the NX-OS user roles. The privilege levels are from 1-15 with 15 having full administrator access to the TOE similar to root access in UNIX or Administrator access on Windows. Privilege level 1 has the most limited access to the CLI. By default when a user logs in to the Cisco NX-OS, they will be in user EXEC mode (level 1). From this mode, the administrator has access to some information about the TOE, such as the status of interfaces, and the administrator can view routes in the routing table. However, the administrator can't make any changes or view the running configuration file. The privilege levels are customizable so that an Authorized Administrator can also assign certain commands to certain privilege levels.
Role	An assigned role gives a user varying access to the management of the TOE. For the purposes of this evaluation the privilege level of a user is synonymous with the assigned privilege level.
Security	Synonymous with Authorized Administrator for the purposes of this evaluation.
Administrator	
User	Any entity (human user or external IT entity) outside the TOE that interacts with the TOE.
Vty	vty is a term used by Cisco to describe a single terminal (whereas Terminal is more of a verb or general action term).

DOCUMENT INTRODUCTION

Prepared By:

Cisco Systems, Inc. 170 West Tasman Dr. San Jose, CA 95134

This document provides the basis for an evaluation of a specific Target of Evaluation (TOE), the Nexus 5600 Series Switch with 2000 Series Fabric Extenders (Nexus 5k). This Security Target (ST) defines a set of assumptions about the aspects of the environment, a list of threats that the product intends to counter, a set of security objectives, a set of security requirements, and the IT security functions provided by the TOE which meet the set of requirements. Administrators of the TOE will be referred to as administrators, Authorized Administrators, TOE administrators, semi-privileged, privileged administrators, and security administrators in this document.

1 SECURITY TARGET INTRODUCTION

The Security Target contains the following sections:

- Security Target Introduction [Section 1]
- Conformance Claims [Section 2]
- Security Problem Definition [Section 3]
- Security Objectives [Section 4]
- IT Security Requirements [Section 5]
- TOE Summary Specification [Section 6]

The structure and content of this ST comply with the requirements specified in the Common Criteria (CC), Part 1, Annex A, and Part 2.

1.1 ST and TOE Reference

This section provides information needed to identify and control this ST and its TOE.

Name	Description
ST Title	Nexus 5600 Series Switch with 2000 Series Fabric Extenders
ST Version	1.0
Publication Date	June 3, 2016
Vendor and ST	Cisco Systems, Inc.
Author	
TOE Reference	Nexus 5600 Series Switch with 2000 Series Fabric Extenders
TOE Hardware	2000, 5600
Models	
TOE Software	NX-OS version 7.2(1)N1(1)
Version	
Keywords	Switch, Data Protection, Authentication
TOE Guidance	Cisco Nexus 5600 Series Switch Common Criteria Configuration Guide v1.0
	http://ecm-
	link.cisco.com/ecm/view/objectId/090dcae186641462/versionLabel/CURRENT

Table 3 ST and TOE Identification

1.2 TOE Overview

The Nexus 5600 Series TOE offers a unified fabric with high-capacity 10GbE, Fibre-Channel over Ethernet (FCoE) with low-latency, together with Data Center Ethernet (DCE). In addition to the Nexus 5600 Series Switch itself, the solution provided by the TOE includes the Cisco Nexus 2000 Series Fabric Extender, and the NX-OS software.

The Cisco Nexus 5600 Series Switch with 2000 Series Fabric Extenders TOE are data center switches that support 10 Gigabit Ethernet on all ports while maintaining consistent low latency. The TOE is comprised of the Nexus 5600 series switches which include the 5600 models running NX-OS with a 2000 Series Fabric Extender. The Nexus 5k switches with 2k Fabric

Extenders and NX-OS are collectively referred to as TOE or individually as TOE Components. The Nexus 5k switches are available in 48 and 96 ports configurations.

Each Cisco Nexus 5600 Series Switch contains a single unified crossbar fabric ASIC and multiple unified port controllers to support fixed ports and expansion modules within the switch. The unified port controller provides an interface between the unified crossbar fabric ASIC and the network media adapter and makes forwarding decisions for Ethernet, Fibre Channel, and Fibre-Channel over Ethernet (FCoE) frames. The ASIC supports the switch by transmitting packets to the unified crossbar fabric before the entire payload has been received. The unified crossbar fabric ASIC is a single-stage, nonblocking crossbar fabric capable of meshing all ports at wire speed; and of improving traffic flow performance with its scheduling for unicast and multicast traffic functionality. In addition, the tight integration of the unified crossbar fabric with the unified port controllers helps ensure low-latency lossless fabric for ingress interfaces requesting access to egress interfaces.

The Nexus 2000 Series is comprised of the 2200s and 2300s series of models. The 2300 Fabric Extenders are the next generation Fabric Extender that includes improved performance of fabric speed and increased flexible port support. All security functionality is exercised on the Nexus 5k.

1.2.1 TOE Product Type

The Nexus 5600 Series TOE offers a unified fabric with high-capacity 10GbE, Fibre-Channel over Ethernet (FCoE) with low-latency, together with Data Center Ethernet (DCE). In addition to the Nexus 5600 Series Switch itself, the solution provided by the TOE includes the Cisco Nexus 2000 Series Fabric Extender, and the NX-OS software.

Cisco NX-OS is a Cisco-developed highly configurable proprietary operating system that provides for efficient and effective routing and switching as well as network virtualization. NX-OS is a next-generation data center class operating system designed for maximum scalability and application availability. The NX-OS data center class operating system was built with modularity, resiliency, and serviceability at its foundation. NX-OS is based on the industry-proven Cisco Storage Area Network Operating System (SAN-OS) Software and helps ensure continuous availability to set the standard for mission-critical data center environments.

NX-OS provides virtual routing and forwarding capabilities that logically segment the network by virtualizing both the routing control plane and data plane functions into autonomous instances. Routing protocols and interfaces, both physical and logical, become members of a specific VRF instance via configuration. For each VRF, IPv4 and IPv6 tables are created automatically and independent routing and forwarding decisions are made. The TOE implements two VRFs (management and default). This increases functionality by allowing network paths to be segmented without using multiple devices. Each VRF instance uses a single routing table. These tables prevent traffic from being forwarded outside a specific VRF path and

also keep out traffic that should remain outside the VRF path.

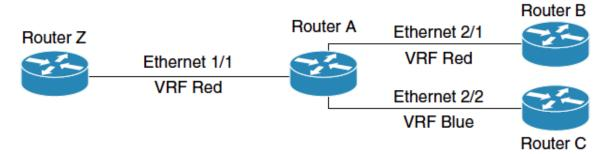


Figure 1 VRFs in a Network

For management purposes the TOE provides command line access to administer the TOE. Although NX-OS performs many networking functions, this TOE only addresses the functions that provide for the security of the TOE itself as described in 1.6 Logical Scope of the TOE below.

1.2.2 Supported non-TOE Hardware/ Software/ Firmware

The TOE supports (in some cases optionally) the following hardware, software, and firmware in its environment when the TOE is configured in its evaluated configuration:

Component	Required	Usage/Purpose Description for TOE performance
Local Console	Yes	This includes any IT Environment Console that is directly connected to the TOE via the Serial Console Port and is used by the TOE administrator to support TOE administration.
Management Workstation with SSH Client	Yes	This includes any IT Environment Management workstation with a SSH client installed that is used by the TOE administrator to support TOE administration through SSH protected channels. Any SSH client that supports SSHv2 may be used.
Syslog Server No This includes any sy messages.		This includes any syslog server to which the TOE would transmit syslog messages.
RADIUS or TACACS+ AAA Server	No	This includes any IT environment RADIUS or TACACS+ AAA server that provides single-use authentication mechanisms. The TOE correctly leverages the services provided by this RADIUS or TACACS+ AAA server to provide single-use authentication to administrators.

Table 4 IT Environment Components

1.3 TOE DESCRIPTION

This section provides an overview of the Cisco Nexus 5600 Series Switch with 2000 Series Fabric Extenders Target of Evaluation (TOE). The TOE is comprised of both software and hardware. The hardware is comprised of the following model series: 2000, 5600. The software is comprised of the NX-OS software image Release 7.2(1)N1(1)

The Cisco Nexus 5600 Series Switch with 2000 Series Fabric Extenders that comprises the TOE have common hardware characteristics. These characteristics affect only non-TSF relevant functions of the switches (such as throughput and amount of storage) and therefore support

security equivalency of the switches in terms of hardware. All security functionality is enforced on the Nexus 5600 Series switches. Table 5 below describes the models have been claimed within this evaluation:

Table 5: Hardware Models and Specifications

Model	Description	Interfaces		
Cisco 5600 models				
Cisco Nexus 5624Q	1RU switch that supports 1.92 Tbps of bandwidth across 12 fixed 40-Gbps QSFP+ ports and 12 additional 40-Gbps QSFP+ ports with an expansion module. The Cisco Nexus 5624Q can also support up to 96 10 Gigabit Ethernet ports.	I/O ports as described Management ports: 1 RJ45 connector Console serial port: 1 RJ45 connector USB port		
Cisco Nexus 5648Q	2RU switch that supports 3.84 Tbps of bandwidth across 24 fixed 40-Gbps QSFP+ ports and 24 additional 40-Gbps QSFP+ ports with the use of two expansion modules. The Cisco Nexus 5648Q can also support up to 192 10 Gigabit Ethernet ports.	I/O ports as described Management ports: 1 RJ45 connector Console serial port: 1 RJ45 connector USB port		
Cisco Nexus 5672UP	1RU 10 and 40 Gigabit Ethernet switch offering wire-speed performance for up to 72 10 Gigabit Ethernet ports.	I/O ports as described Management ports: 1 RJ45 connector Console serial port: 1 RJ45 connector USB port		
Cisco Nexus 5696Q	4RU switch that supports 7.68 Tbps of bandwidth across 96 ports of 40 Gbps.	I/O ports as described Management ports: 1 RJ45 connector Console serial port: 1 RJ45 connector USB port		
Cisco Nexus 56128P	2RU switch that supports 2.56 Tbps of bandwidth across 48 fixed 1 Gigabit and 10 Gigabit Ethernet SFP+ ports, and four 40-Gbps QSFP+ ports	I/O ports as described Management ports: 1 RJ45 connector Console serial port: 1 RJ45 connector USB port		
2000 Series Fabric Exte	enders	1		
Cisco Nexus 2332TQ	32 100M/1G/10G BASE-T Port host interfaces (RJ45) and up to 4 ¹ QSFP+ 10/40 Gigabit Ethernet fabric interfaces, FCoE support up to 30m with Category 6a/7 cables.	I/O ports as described		
Cisco Nexus 2348TQ	48 100M/1G/10G BASE-T Port host interfaces (RJ45) and up to 6 ¹ QSFP+ 10/40 Gigabit Ethernet fabric interfaces, FCoE support up to 30m with Category 6a/7 cables.	I/O ports as described		
Cisco Nexus 2348UPQ	48 100M ^T /1/10 Gigabit Ethernet and Unified Port host interfaces (SFP+) and up to 6 ^T QSFP+ 10/40 Gigabit Ethernet fabric interfaces.	I/O ports as described		
Cisco Nexus 2224TP	24 100/1000BASE-T host interfaces and 2 10 Gigabit Ethernet fabric interfaces (SFP+)	I/O ports as described		
Cisco Nexus 2248TP	48 100/1000BASE-T host interfaces and 4 10 Gigabit Ethernet fabric interfaces (SFP+)	I/O ports as described		

Model	Description	Interfaces
Cisco Nexus 2248TP- 48 100/1000BASE-T host interfaces and 4		I/O ports as described
E	10 Gigabit Ethernet fabric interfaces	
	(SFP+) [32MB Shared Buffer]	
Cisco Nexus 2232PP	32 1/10 Gigabit Ethernet and FCoE host	I/O ports as described
	interfaces (SFP+) and 8 10 Gigabit	
	Ethernet and FCoE fabric interfaces	
	(SFP+)	
Cisco Nexus 2248PQ	48 1/10 Gigabit Ethernet and FCoE host	I/O ports as described
	interfaces (SFP+) and 4 QSFP+ Gigabit	
	Ethernet and FCoE fabric interfaces	
	(QSFP+)	
Cisco Nexus 2232TM	32 1/10 G BASE-T host interfaces and 8	I/O ports as described
	10 Gigabit Ethernet (SFP+) Uplink	
	Module	
Cisco Nexus 2232TM-	32 1/10 G BASE-T host interfaces and 8	I/O ports as described
E	10 Gigabit Ethernet (SFP+) Uplink	
	Module (Lower power consumption and	
	improved BER)	

1.4 TOE Evaluated Configuration

The TOE consists of one or more switches as specified in section 1.5 below and includes the Cisco NX-OS software. The TOE has two or more network interfaces and is connected to at least one internal and one external network. The Cisco NX-OS configuration determines how packets are handled to and from the TOE's network interfaces. The switch configuration will determine how traffic flows received on an interface will be handled. Typically, packet flows are passed through the internetworking device and forwarded to their configured destination. The following routing protocols are used on all of the TOE models:

- Open Shortest Path First (OSPF) Protocol Versions 2 (IPv4) and 3 (IPv6)
- Intermediate System-to-Intermediate System (IS-IS) Protocol for IPv4
- Border Gateway Protocol (BGP) for IPv4 and IPv6
- Enhanced Interior Gateway Routing Protocol (EIGRP) for IPv4 and IPv6
- Routing Information Protocol Version 2 (RIPv2)
- Protocol Independent Multicast (PIM)

All supported modules for the 2000, 5600 series are considered part of the TOE evaluated configuration.

Also, if the TOE is to be remotely administered, then the management workstation must be connected to an internal network and SSHv2 must be used to securely connect to the TOE. Audit records are stored locally, but may be remotely backed up to a remote syslog server. If these servers are used, they must be attached to the internal (trusted) network. The internal (trusted) network is meant to be separated effectively from unauthorized individuals and user traffic; one that is in a controlled environment where implementation of security policies can be enforced.

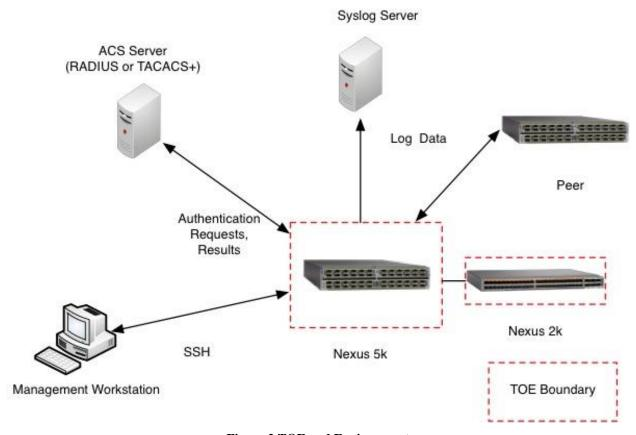


Figure 2 TOE and Environment

1.5 Physical Scope of the TOE

The TOE is a hardware and software solution that makes up the switch models as follows: 2000, 5600. The network on which they reside is considered part of the environment. The TOE guidance documentation that is considered to be part of the TOE can be found listed in the Cisco Nexus 5600 Series Switch with 2000 Series Fabric Extenders Common Criteria Configuration Guide document and are downloadable from the

http://www.cisco.com/c/en/us/support/switches/nexus-5000-series-switches/products-installation-and-configuration-guides-list.html web site. The TOE is comprised of the following physical specifications as described in Table 5 in section 1.3 above.

1.6 Logical Scope of the TOE

The TOE is comprised of several security features. Each of the security features identified above consists of several security functionalities, as identified below.

- 1. Security Audit
- 2. Cryptographic Support
- 3. Full Residual Information Protection
- 4. Information Flow Control
- 5. Identification and Authentication
- 6. Security Management
- 7. Protection of the TSF
- 8. TOE Access
- 9. Trusted Path/Channels

These features are described in more detail in the subsections below. In addition, the TOE implements all RFCs described within the security functional requirements as necessary to satisfy testing/assurance measures prescribed therein.

1.6.1 Security Audit

The Cisco Nexus 5600 Series Switch with 2000 Series Fabric Extenders provides extensive auditing capabilities. The TOE can audit events related to cryptographic functionality, identification and authentication, enforcement of information flow control policies and administrative actions. The Cisco Nexus 5600 Series Switch with 2000 Series Fabric Extenders generates an audit record for each auditable event. Each security relevant audit event has the date, timestamp, event description, and subject identity. The authorized administrator configures auditable events, performs back-up operations, and manages audit data storage. The TOE provides the administrator with a circular audit trail. Logs are written to DRAM, NVRAM, and flash.

1.6.2 Cryptographic Support

The TOE provides cryptography in support of other Cisco Nexus 5k security functionality. This cryptography has been validated for conformance to the requirements of FIPS 140-2 Level 2 (see Table 6 for certificate references).

Algorithm	Supported Mode	Cert.#
Nexus 5600 Series TOE Component		
AES	CBC, ECB, GMAC (128, 256)	2710
SHA-1	Byte Oriented	2275
HMAC SHA-1	Byte Oriented	1689
RNG (ANSI X9.31)	AES using 128 bit	1258
RSA	1024, 2048 bits	1406

Table 6 FIPS References

The TOE provides cryptography in support of remote administrative management via SSHv2. The cryptographic services provided by the TOE are described in Table 7 below.

Table 7 TOE Provided Cryptography

Cryptographic Method	Use within the TOE
Secure Shell Establishment	Used to establish initial SSH session.
RSA/DSA Signature Services	Used in SSH session establishment.
SP 800-90 RBG	Used in SSH session establishment.
SHA-1	Used to provide SSH traffic integrity verification
AES CBC, ECB, GMAC (128, 256)	Used to encrypt SSH session traffic.
НМАС	Used for keyed hash, integrity services in SSH session establishment. Cryptographic algorithm used to authenticate the RADIUS message. Cryptographic algorithm used to authenticate the PAC authentication
RNG	Used for random number generation. Used in SSH session establishment.

1.6.3 Full Residual Information Protection

The TOE ensures that all information flows from the TOE do not contain residual information from previous traffic. Packets are padded with zeros. Residual data is never transmitted from the TOE.

1.6.4 Identification and authentication

The TOE performs user authentication for the Authorized Administrator of the TOE. The TOE provides authentication services for administrative users to connect to the TOE's secure administrator interfaces. The TOE requires Authorized Administrators to authenticate prior to being granted access to any of the management functionality. The TOE can be configured to require a minimum password length as well as mandatory password complexity rules. The TOE provides administrator authentication against a local user database. Password-based authentication can be performed on the local serial port referred to as the management port on the Nexus switches. In addition, password-based authentication can be performed when connecting to the TOE CLIs remotely using SSHv2. The SSHv2 interface also supports authentication using SSH keys. The TOE supports use of a RADIUS or TACACS+ AAA server (part of the IT Environment) to facilitate authentication (including single-use authentication, or password-based authentication) and authorization (roles) for administrative users attempting to connect to the TOE's CLI. When the role is defined via the CLI on the TOE it is sent to the RADIUS server using Vendor Specific Attributes (VSA).

1.6.5 Information Flow Control

The TOE provides the ability to control traffic flow into or out of the Nexus 5600 switch. The following types of traffic flow are controlled for both IPv4 and IPv6 traffic:

- Layer 3 Traffic RACLs
- Layer 2 Traffic PACLs

- VLAN Traffic VACLs
- Virtual Routing and Forwarding VRFs

A RACL is an administratively configured access control list that is applied to Layer 3 traffic that is routed into or out Nexus 5600 Series switch. A PACL is an administratively configured access control list that is applied to Layer 2 traffic that is routed into Nexus 5600 Series switch. A VACL is an administratively configured access control list that is applied to packets that are routed into or out of a VLAN or are bridged within a VLAN. VACLs are strictly for security packet filtering and for redirecting traffic to specific physical interfaces.

RACLs can filter traffic based on the following: Source IP address, Destination IP address, Source port number, Destination port number, Protocol, ICMP message type, ICMP message code, IGMP message type, Precedence, Packet Length, or DSCP value.

PACLs can filter ingress traffic based on the following: Source IP address, Destination IP address, Source port number, Destination port number, Protocol, ICMP message type, ICMP message code, IGMP message type, Source MAC address, Destination MAC address, Protocol, Class of Service (COS), VLAN ID, Precedence, Packet Length, or DSCP value.

Traffic into or out of a VLAN can be filtered by VACLs based on the following: Source IP address, Destination IP address, Source port number, Destination port number, Protocol, ICMP message type, ICMP message code, IGMP message type, Source MAC address, Destination MAC address, Protocol, Class of Service (COS), VLAN ID, Precedence, Packet Length, or DSCP value.

The TOE supports Virtual Routing and Forwarding (VRF). VRFs allow multiple instances of routing tables to exist within the Nexus 5600 Series switch TOE component simultaneously. This increases functionality by allowing network paths to be segmented without using multiple devices. Each VRF instance uses a single routing table. These tables prevent traffic from being forwarded outside a specific VRF path and also keep out traffic that should remain outside the VRF path.

1.6.6 Security Management

The TOE provides secure administrative services for management of general TOE configuration and the security functionality provided by the TOE. All TOE administration occurs either through a secure SSHv2 session or via a local console connection. The TOE provides the ability to securely manage:

- All TOE administrative users;
- All identification and authentication;
- All audit functionality of the TOE;
- All TOE cryptographic functionality;
- Information Flow Control Policies and Rules;
- The timestamps maintained by the TOE;
- Update to the TOE; and
- TOE configuration file storage and retrieval.

Unlike Cisco IOS devices, which use privilege levels to determine authorization, Cisco NX-OS devices use role-based access control (RBAC). To enable both types of devices to be administered by the same TACACS+ servers, an authorized administrator can map the privilege levels configured on TACACS+ servers to user roles configured on Cisco NX-OS devices. The Nexus 5600 Series switch supports the following predefined roles:

- network-admin This role is a super administrative role. This role has read and write privileges for any configuration item on the Nexus 5600 Series switch.
- network-operator This role has read access to the entire Cisco NX-OS device.

All administrators are considered to be security administrators in this ST. Administrators can create configurable login banners to be displayed at time of login. The Nexus 5k has a CLI that can be administered either remotely using SSHv2 or locally via a console that is directly connected via a serial cable.

1.6.7 Protection of the TSF

The TOE protects against interference and tampering by untrusted subjects by implementing identification, authentication, and access controls to limit configuration and access to Authorized Administrators. The TOE prevents reading of cryptographic keys and passwords. Additionally Cisco NX-OS is not a general-purpose operating system and access to Cisco NX-OS memory space is restricted to only Cisco NX-OS functions.

Use of separate VLANs is used to ensure routing protocol communications between the TOE and neighbor switches including routing table updates and neighbor switch authentication will be logically isolated from traffic on other VLANs.

The TOE internally maintains the date and time. This date and time is used as the timestamp that is applied to audit records generated by the TOE. Administrators can update the TOE's clock manually. Finally, the TOE performs power-up self-tests and conditional self-tests to verify correct operation of the switch itself and that of the cryptographic module.

1.6.8 TOE Access

The administrator can terminate their own session by exiting out of the CLI. The TOE can also be configured to display an Authorized Administrator specified banner on the CLI management interface prior to allowing any administrative access to the TOE.

1.6.9 Trusted path/Channels

The TOE allows trusted paths to be established to itself from remote administrators over SSHv2 for remote CLI access. In addition, the TOE can securely transmit audit messages to remote syslog servers.

1.7 Excluded Functionality

The following functionality is excluded from the evaluation.

Table 8 Excluded Functionality

Excluded Functionality	Exclusion Rationale
Non-FIPS 140-2 mode of operation	This mode of operation includes non-FIPS allowed operations.
Telnet	Telnet will be disabled in the evaluated configuration.
SNMP	SNMP will be disabled in the evaluated configuration.
NTP	NTP will be disabled in the evaluated configuration.
Web Management GUI	The Web Management GUI was not included in the evaluated configuration.
VMtracker	VMtracker is disabled by default and will not be enabled in the evaluated configuration.
NX-API	NX-API will not be configured for use.

These functions will be disabled by configuration.

2 CONFORMANCE CLAIMS

2.1 Common Criteria Conformance Claim

The TOE and ST are compliant with the Common Criteria (CC) Version 3.1, Revision 4, dated: September 2012. For a listing of Assurance Requirements claimed see section 5.6.1. The TOE and ST are EAL2 conformant as wells as CC Part 2 extended and CC Part 3 conformant.

2.2 Protection Profile Conformance

This ST and TOE it describes is not claiming conformance to any Protection Profile.

3 SECURITY PROBLEM DEFINITION

This chapter identifies the following:

- Significant assumptions about the TOE's operational environment.
- IT related threats to the organization countered by the TOE.
- Environmental threats requiring controls to provide sufficient protection.
- Organizational security policies for the TOE as appropriate.

This document identifies assumptions as A. assumption with "assumption" specifying a unique name. Threats are identified as T. threat with "threat" specifying a unique name. Organizational Security Policies (OSPs) are identified as P. osp with "osp" specifying a unique name.

3.1 Assumptions

The specific conditions listed in the following subsections are assumed to exist in the TOE's environment. These assumptions include both practical realities in the development of the TOE security requirements and the essential environmental conditions on the use of the TOE.

Assumption	Assumption Definition	
A.NO_GENERAL_PURPOSE	It is assumed that there are no general-purpose computing capabilities (e.g.,	
	compilers or user applications) available on the TOE, other than those services	
	necessary for the operation, administration and support of the TOE.	
A.PHYSICAL	Physical security, commensurate with the value of the TOE and the data it	
	contains, is assumed to be provided by the environment.	
A.TRUSTED_ADMIN	TOE Administrators are trusted to follow and apply all administrator guidance	
-	in a trusted manner	

Table 9 TOE Assumptions

3.2 Threats

The following table lists the threats addressed by the TOE and the IT Environment. The assumed level of expertise of the attacker for all the threats identified below is Enhanced-Basic.

Threat	Threat Definition
T.NET_TRAFFIC	An unauthorized user may send network traffic to unauthorized
	destinations through the Nexus 5600 Series switch without detection.
T.TSF_FAILURE	An attacker succeeds in triggering an undetected change in the TOE
	start-up procedure or configuration to cause starting up of the TOE into
	an insecure state resulting in the loss of integrity of the TSF.
T.UNAUTHORIZED_ACCESS	An unauthorized user succeeds in gaining access to the TOE or to
	legitimate administrator authentication data communicated between the
	TOE and a Management Station by successfully masquerading as an
	authorized administrator or legitimate TOE in order to gain
	unauthorized access to data or TOE resources.
T.UNDETECTED_ACTIONS	Malicious remote users or external IT entities may take actions that
	adversely affect the security of the TOE. These actions may remain
	undetected and thus their effects cannot be effectively mitigated.
T.USER_DATA_REUSE	An attacker may disrupt the TOE causing user data to be inadvertently

Table 10 Threats

sent to a destination not intended by the original sender.

3.3 Organizational Security Policies

The following table lists the Organizational Security Policies imposed by an organization to address its security needs.

Table 11 Organizational Security Policies

Policy Name	Policy Definition
P.ACCESS_BANNER	The TOE shall display an initial banner describing restrictions of use, legal agreements, or
	any other appropriate information to which users consent by accessing the TOE.

4 SECURITY OBJECTIVES

This Chapter identifies the security objectives of the TOE and the IT environment. The security objectives identify the responsibilities of the TOE and the TOE's IT environment in meeting the security needs.

◆ This document identifies objectives of the TOE as O.objective with objective specifying a unique name. Objectives that apply to the IT environment are designated as OE.objective with objective specifying a unique name.

4.1 Security Objectives for the TOE

The following table, Security Objectives for the TOE, identifies the security objectives of the TOE. These security objectives reflect the stated intent to counter identified threats and/or comply with any security policies identified. An explanation of the relationship between the objectives and the threats/policies is provided in the rationale section of this document.

TOE Objective	TOE Security Objective Definition
O.DATA_FLOW_CONTROL	The TOE shall ensure that only authorized traffic is
	permitted to flow through the TOE to its destination.
O.DISPLAY_BANNER	The TOE will display an advisory warning regarding use of
	the TOE.
O.PROTECTED_COMMUNICATIONS	The TOE will provide protected communication channels
	for administrators and authorized IT entities.
O.RESIDUAL_INFORMATION_CLEARING	The TOE will ensure that any data contained in a protected
	resource is not available when the resource is reallocated.
O.SYSTEM_MONITORING	The TOE will provide the capability to generate audit data
	and send those data to an external IT entity.
O.TOE_ADMINISTRATION	The TOE will provide mechanisms to ensure that only
	administrators are able to log in and configure the TOE.
O.TSF_SELF_TEST	The TOE will provide the capability to test some subset of
	its security functionality to ensure it is operating properly.

Table 12 Security Objectives for the TOE

4.2 Security Objectives for the Environment

All of the assumptions stated in section 3.1 are considered to be security objectives for the environment. The following are the Protection Profile non-IT security objectives, which, in addition to those assumptions, are to be satisfied without imposing technical requirements on the TOE. That is, they will not require the implementation of functions in the TOE hardware and/or software. Thus, they will be satisfied largely through application of procedural or administrative measures.

Table 13 Security Objectives for the Environment

Environment Security Objective	IT Environment Security Objective Definition	
OE.NO_GENERAL_PURPOSE	There are no general-purpose computing capabilities (e.g., compilers or user applications) available on the TOE, other than those services necessary for the	

Environment Security Objective	IT Environment Security Objective Definition	
	operation, administration and support of the TOE.	
OE.PHYSICAL	Physical security, commensurate with the value of the TOE and the data it contains, is provided by the environment.	
OE.TRUSTED_ADMIN	TOE Administrators are trusted to follow and apply all administrator guidance in a trusted manner.	

5 SECURITY REQUIREMENTS

This section identifies the Security Functional Requirements for the TOE. The Security Functional Requirements included in this section are derived from Part 2 of the *Common Criteria* for Information Technology Security Evaluation, Version 3.1, Revision 4, dated: September 2012 and all international interpretations.

5.1 Extended TOE Security Functional Components

This section specifies the extended SFRs for the TOE. The extended SFRs have been organized by class. Table **14** identifies all extended SFRs implemented by the TOE.

Name **Description** FCS RBG EXT.1 Extended: Cryptographic Operation (Random Bit Generation) FCS_SSH_EXT.1 **Explicit: SSH** FIA_PMG_EXT.1 Password Management FIA_UIA_EXT.1 User Identification and Authentication FIA_UAU_EXT.2 Extended: Password-based Authentication Mechanism FPT_APW_EXT.1 Extended: Protection of Administrator Passwords FPT_TST_EXT.1 TSF Testing

Table 14 Extended TOE Security Functional Requirements

5.1.1 Cryptographic Support (FCS)

5.1.1.1 Random Bit Generation (FCS_RBG_EXT)

FCS RBG EXT.1 Random Bit Generation

Family Behavior

Components in this family address the requirements for random bit/number generation. This is a new family define do for the FCS class.

Component leveling



FCS_RBG_EXT.1 Random Bit Generation requires random bit generation to be performed in accordance with selected standards and seeded by an entropy source.

Management: FCS_RBG_EXT.1

The following actions could be considered for the management functions in FMT:

a) There are no management activities foreseen

Audit: FCS_RBG_EXT.1

The following actions should be auditable if FAU_GEN Security audit data generation is included in the PP/ST:

a) Minimal: failure of the randomization process

FCS RBG EXT.1 Random Bit Generation

Hierarchical to: No other components Dependencies: No other components

FCS_RBG_EXT.1.1 The TSF shall perform all random bit generation (RBG) services in accordance with [selection, choose one of: NIST Special Publication 800-90 using [selection: Hash_DRBG (any), HMAC_DRBG (any), CTR_DRBG (AES), Dual_EC_DRBG (any)]; FIPS Pub 140-2 Annex C: X9.31 Appendix 2.4 using AES] seeded by an entropy source that accumulated entropy from [selection, one or both of: a software-based noise source; a TSF-hardware-based noise source].

FCS_RBG_EXT.1.2 The deterministic RBG shall be seeded with a minimum of [selection, choose one of: 128 bits, 256 bits] of entropy at least equal to the greatest bit length of the keys and authorization factors that it will generate.

5.1.2 Cryptographic Protocols (FCS_SSH_EXT)

5.1.2.1 FCS_SSH_EXT.1 SSH

Family Behavior

The component in this family addresses the ability for a server to offer SSH to protect data between a client and the server using the SSH protocol.

Component leveling



FCS_SSH_EXT.1 SSH Server requires that the server side of SSH be implemented as specified.

Management: FCS_SSH_EXT.1

The following actions could be considered for the management functions in FMT:

a) There are no management activities foreseen.

Audit: FCS_SSH_EXT.1

The following actions should be auditable if FAU_GEN Security audit data generation is included in the PP/ST:

- a) Failure of SSH session establishment.
- b) SSH session establishment
- c) SSH session termination

FCS_SSH_EXT.1

SSH Server Protocol

Hierarchical to: No other components

Dependencies: FCS_COP.1 Cryptographic operation

FCS_SSH_EXT.1.1 The TSF shall implement the SSH protocol that complies with RFCs 4251, 4252, 4253, and 4254.

FCS_SSH_EXT.1.2 The TSF shall ensure that the SSH protocol implementation supports the following authentication methods as described in RFC 4252: public key-based, password-based.

FCS_SSH_EXT.1.3 The TSF shall ensure that the SSH transport implementation supports the following encryption algorithms: AES-CBC-128, AES-CBC-256.

FCS_SSH_EXT.1.4 The TSF shall ensure that the SSH transport implementation uses SSH_RSA and [selection: *PGP-SIGN-RSA*, *PGP-SIGN-DSS*, no other public key algorithms,] as its public key algorithm(s).

FCS_SSH_EXT.1.5 The TSF shall ensure that data integrity algorithms used in SSH transport connection is [selection: hmac-sha1, hmac-sha1-96, hmac-md5-96].

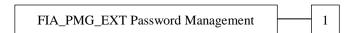
5.1.3 Identification and authentication (FIA)

5.1.3.1 FIA_PMG_EXT.1 Password Management

Family Behavior

The TOE defines the attributes of passwords used by administrative users to ensure that strong passwords and passphrases can be chosen and maintained.

Component leveling



FIA_PMG_EXT.1 Password management requires the TSF to support passwords with varying composition requirements, minimum lengths, maximum lifetime, and similarity constraints.

Management: FIA_PMG_EXT.1

No management functions.

Audit: FIA_PMG_EXT.1

No specific audit requirements.

Hierarchical to: No other components. Dependencies: No other components.

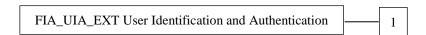
FIA_PMG_EXT.1.1 The TSF shall provide the following password management capabilities for administrative passwords:

5.1.3.2 FIA_UIA_EXT.1 User Identification and Authentication

Family Behavior

The TSF allows certain specified actions before the non-TOE entity goes through the identification and authentication process.

Component leveling



FIA_UIA_EXT.1 User Identification and Authentication requires administrators (including remote administrators) to be identified and authenticated by the TOE, providing assurance for that end of the communication path. It also ensures that every user is identified and authenticated before the TOE performs any mediated functions

Management: FIA_UIA_EXT.1

The following actions could be considered for the management functions in FMT:

a) Ability to configure the list of TOE services available before an entity is identified and authenticated

Audit: FIA_UIA_EXT.1

The following actions should be auditable if FAU_GEN Security audit data generation is included in the PP/ST:

a) All use of the identification and authentication mechanism

b) Provided user identity, origin of the attempt (e.g. IP address)

FIA_UIA_EXT.1 User Identification and Authentication

Hierarchical to: No other components.

Dependencies: FTA_TAB.1 Default TOE Access Banners

FIA_UIA_EXT.1.1 The TSF shall allow the following actions prior to requiring the non-TOE entity to initiate the identification and authentication process:

- Display the warning banner in accordance with FTA_TAB.1;
- [selection: <u>no other services.</u> [assignment: *list of services, actions performed by the TSF in response to unauthenticated non-TOE requests.*]

FIA_UIA_EXT.1.2 The TSF shall require each administrative user to be successfully identified and authenticated before allowing any other TSF-mediated action on behalf of that administrative user.

5.1.3.3 FIA_UAU_EXT.2 Extended: Password-based Authentication Mechanism

Family Behavior

Provides for a locally based administrative user authentication mechanism

Component leveling

FIA_UAU_EXT Password-based Authentication Mechanism 2

FIA_UAU_EXT.2 The password-based authentication mechanism provides administrative users a locally based authentication mechanism.

Management: FIA_UAU_EXT.2

The following actions could be considered for the management functions in FMT:

a) None

Audit: FIA_UAU_EXT.2

The following actions should be auditable if FAU_GEN Security audit data generation is included in the PP/ST:

a) Minimal: All use of the authentication mechanism

FIA_UAU_EXT.2 Password-based Authentication Mechanism

Hierarchical to: No other components.

Dependencies: None

FIA_UAU_EXT.2.1 The TSF shall provide a local password-based authentication mechanism, [selection: [assignment: *other authentication mechanism(s)*], none] to perform administrative user authentication.

5.1.4 Protection of Administrator Passwords (FPT APW EXT)

5.1.4.1 FPT APW EXT.1 Protection of Administrator Passwords

Family Behavior

Components in this family ensure that the TSF will protect plaintext credential data such as passwords from unauthorized disclosure.

Component leveling

FPT_APW_EXT.1 Protection of administrator passwords requires that the TSF prevent plaintext credential data from being read by any user or subject.

Management: FPT_APW_EXT.1

The following actions could be considered for the management functions in FMT:

a) No management functions.

Audit: FPT_APW_EXT.1

The following actions should be auditable if FAU_GEN Security audit data generation is included in the PP/ST:

a) No audit necessary.

FPT_APW_EXT.1 Protection of Administrator Passwords

Hierarchical to: No other components Dependencies: No other components.

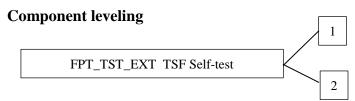
FPT_APW_EXT.1.1 The TSF shall store passwords in non-plaintext form.

FPT_APW_EXT.1.2 The TSF shall prevent the reading of plaintext passwords.

5.1.4.2 FPT_TST_EXT.1: TSF Testing

Family Behavior

Components in this family address the requirements for self-testing the TSF for selected correct operation.



FPT_TST_EXT.1 TSF Self-test requires a suite of self-tests to be run during initial start-up in order to demonstrate correct operation of the TSF.

FPT_TST_EXT.2 Self-tests based on certificates applies when using certificates as part of self-test, and requires that the self-test fails if a certificate is invalid.

Management: FPT_TST_EXT.1, FPT_TST_EXT.2

The following actions could be considered for the management functions in FMT:

a) No management functions.

Audit: FPT_TST_EXT.1, FPT_TST_EXT.2

The following actions should be auditable if FAU_GEN Security audit data generation is included in the PP/ST:

a) Indication that TSF self-test was completed

FPT_TST_EXT.1	TSF testing
Hierarchical to:	No other components.
Dependencies:	None

FPT_TST_EXT.1.1 The TSF shall run a suite of self-tests during initial start-up (on power on) to demonstrate the correct operation of the TSF.

5.2 Conventions

The CC defines operations on Security Functional Requirements: assignments, selections, assignments within selections and refinements. This document uses the following font conventions to identify the operations defined by the CC:

- Assignment: Indicated with [italicized] text within brackets;
- Assignment within a selection: Indicated with [<u>italicized underlined</u>] text within brackets;
- Refinement: Indicated with **bold** text and/or strikethroughs;

- Selection: Indicated with [underlined] text within brackets;
- Iteration: Indicated by appending the iteration number in parenthesis, e.g., (1), (2), (3).

Explicitly stated SFRs are identified by having a label 'EXT' after the requirement name for TOE SFRs. Formatting conventions outside of operations and iterations matches the formatting specified within the NDPP.

5.3 TOE Security Functional Requirements

This section identifies the Security Functional Requirements for the TOE. The TOE Security Functional Requirements that appear in the following table are described in more detail in the following subsections.

Table 15 Security Functional Requirements

Cl. N. Component Component Name				
Class Name	Component Identification	Component Name		
EALL Committee and it	FAU GEN.1	Audit data compandian		
FAU: Security audit		Audit data generation		
	FAU_GEN.2	User Identity Association		
Tog G	FAU_STG.1	Protected Audit Trail Storage		
FCS: Cryptographic support	FCS_CKM.1	Cryptographic Key Generation		
	FCS_CKM.4	Cryptographic Key Zeroization		
	FCS_COP.1	Cryptographic Operation		
	FCS_RBG_EXT.1	Extended: Cryptographic Operation (Random Bit		
		Generation)		
	FCS_SSH_EXT.1	Explicit: SSH		
FDP: User data protection	FDP_IFC.1	Complete information flow control		
	FDP_IFF.1	Simple security attributes		
	FDP_RIP.2	Full Residual Information Protection		
FIA: Identification and	FIA_PMG_EXT.1	Explicit: Password Management		
authentication	FIA_UIA_EXT.1	Explicit: User Identification and Authentication		
	FIA_UID.2	User identification before any action		
	FIA_UAU_EXT.2	Explicit: Password-based Authentication Mechanism		
	FIA_UAU.7	Protected authentication feedback		
FMT: Security management	FMT_MSA.1	Management of security attributes		
	FMT MSA.3	Static attribute initialisation		
	FMT MTD.1	Management of TSF Data		
	FMT SMF.1	Specification of Management Functions		
	FMT SMR.1	Security Roles		
FPT: Protection of the TSF	FPT_APW_EXT.1	Extended: Protection of Administrator Passwords		
	FPT_STM.1	Reliable Time Stamps		
	FPT_TST_EXT.1	TSF Testing		
FTA: TOE Access	FTA_SSL.4	User-initiated Termination		
	FTA_TAB.1	Default TOE Access Banners		
FTP: Trusted path/channels	FTP_TRP.1	Trusted Path		

5.4 SFRs

5.4.1 Security audit (FAU)

5.4.1.1 FAU_GEN.1 Audit data generation

FAU_GEN.1.1 The TSF shall be able to generate an audit record of the following auditable events:

- a) Start-up and shut-down of the audit functions;
- b) All auditable events for the [not specified] level of audit; and
-) (:
- When a packet matches a configured deny ACL rule;
- Configuration Changes on the Nexus 5600 Series series switch;
- Administrative Authentication on the Nexus 5600 series switch;
- Administrative Log-off on the Nexus 5600 series switch].

FAU_GEN.1.2 The TSF shall record within each audit record at least the following information:

- a) Date and time of the event, type of event, subject identity, and the outcome (success or failure) of the event; and
- b) For each audit event type, based on the auditable event definitions of the functional components included in the PP/ST, [information specified in column two of Table 16].

Audited Action	Recorded Information
When a packet matches a configured deny	Protocol
IP ACL rule	Type
	Source address
	Destination address
	Source Port (if applicable)
	Destination Port (if applicable)
Configuration Changes on the Nexus 5600	Day of Week, Date, Action, User, status of the configuration change,
Series switch	terminal information (when applicable)
Administrative Authentication on the	Date, Action, User, terminal information (when applicable)
Nexus 5600 Series switch	
Administrative Log-off on the Nexus 5600	Date, Action, User, terminal information (when applicable)
Series switch	

Table 16 Auditable Events

5.4.1.2 FAU_GEN.2 User Identity Association

FAU_GEN.2.1 For audit events resulting from actions of identified users, the TSF shall be able to associate each auditable event with the identity of the user that caused the event.

5.4.1.3 FAU STG.1 Protected Audit Trail Storage

FAU_STG.1.1 The TSF shall protect the stored audit records in the audit trail from unauthorised deletion.

FAU_STG.1.2 The TSF shall be able to [<u>prevent</u>] unauthorised modifications to the stored audit records in the audit trail.

5.4.2 Cryptographic Support (FCS)

5.4.2.1 FCS_CKM.1 Cryptographic key generation

FCS_CKM.1.1 The TSF shall generate cryptographic keys in accordance with a specified cryptographic key generation algorithm [see first column in Table 17 below] and specified cryptographic key sizes [see "key sizes" column in Table 17 below] that meet the following: [see last column in Table 17 below].

Cryptographic key generation algorithmKey sizesList of standardsRSA1024, 2048 bitsFIPS 140-2Diffie-Hellman (Group 1, Group 14)128 and 256 bitsFIPS 140-2Hmac-sha-1160 bitsFIPS 140-2

Table 17 Cryptographic Key Generation

5.4.2.2 FCS_CKM.4 Cryptographic key destruction

FCS_CKM.4.1 The TSF shall destroy cryptographic keys in accordance with a specified cryptographic key destruction method [zeroization] that meets the following: [FIPS 140-2 requirements stated in Annex A Table 30].

5.4.2.3 FCS_COP.1 Cryptographic operation

FCS_COP.1.1 The TSF shall perform [See "cryptographic operations" in Table 18] in accordance with a specified cryptographic algorithm [See "algorithm" in Table 18] and cryptographic key sizes [See "key size" in Table 18] that meet the following: [See "list of standards" in Table 18].

Cryptographic	Algorithm	Key Size	List of Standards
Operation			
Encryption/Decryption	AES (CBC, ECB, GMAC)	128 bits	FIPS 140-2, FIPS PUB 197, NIST SP 800-
		256 bits	38A, NIST SP 800-38D
Cryptographic	DSA	1024-bits	FIPS 140-2,
signature		2048-bits	FIPS PUB 186-3, "Digital Signature
			Standard"
Cryptographic	RSA (rDSA)	1024-bits	FIPS 140-2, FIPS PUB 186-2 or FIPS PUB
signature		2048-bits	186-3, "Digital Signature Standard"
Cryptographic Hashing	SHA-1, SHA-256. SHA-512	160 bits	FIPS 140-2, FIPS PUB 186-3, "Digital
Services		256 bits	Signature Standard"
		512 bits	
Keyed-hash message	HMAC-SHA-1, HMAC-	128 bits	FIPS 140-2, FIPS Pub 198-1, "The Keyed-
authentication	SHA-256, HMAC-SHA-384,	256 bits	Hash Message Authentication Code, and
	HMAC-SHA-512	384 bits	FIPS Pub 180-3, "Secure Hash Standard"

Table 18 Cryptographic Operations

Cryptographic Operation	Algorithm	Key Size	List of Standards
		512 bits	

5.4.2.4 FCS_RBG_EXT.1 Extended: Cryptographic Operation (Random Bit Generation)

FCS_RBG_EXT.1.1 The TSF shall perform all random bit generation (RBG) services in accordance with [FIPS Pub 140-2 Annex C: X9.31 Appendix 2.4 using AES] seeded by an entropy source that accumulated entropy from [a TSF hardware-based noise source].

FCS_RBG_EXT.1.2 The deterministic RBG shall be seeded with a minimum of [128 bits] of entropy at least equal to the greatest security strength of the keys and hashes that it will generate.

5.4.2.5 FCS_SSH_EXT.1 Explicit: SSH

FCS_SSH_EXT.1.1 The TSF shall implement the SSH protocol that complies with RFCs 4251, 4252, 4253, 4254.

FCS_SSH_EXT.1.2 The TSF shall ensure that the SSH protocol implementation supports the following authentication methods as described in RFC 4252: public key-based, password-based.

FCS_SSH_EXT.1.3 The TSF shall ensure that the SSH transport implementation supports the following encryption algorithms: AES-CBC-128, AES-CBC-256.

FCS_SSH_EXT.1.4 The TSF shall ensure that the SSH transport implementation uses [SSH_RSA] and [no other public key algorithms] as its public key algorithm(s).

FCS_SSH_EXT.1.5 The TSF shall ensure that data integrity algorithms used in SSH transport connection is [hmac-sha1].

5.4.3 User data protection (FDP)

5.4.3.1 FDP IFC.1 Subset information flow control

FDP_IFC.1.1 The TSF shall enforce the [Virtual and Distributed Switch Information Flow Control SFP] on [

Subject:

- a) physical and virtual network interfaces Information:
 - b) network packets
 - c) operations: permit/deny/redirect/deny-and-log layer two and layer three communications.]

5.4.3.2 FDP_IFF.1 Simple security attributes

FDP_IFF.1.1 The TSF shall enforce the [Virtual and Distributed Switch Information Flow Control SFP] based on the following types of subject and information security attributes: [

- Subjects: physical network interfaces and virtual network interfaces
- Subject security attributes: interface identifier, VLAN identifier (if applicable), VRF identifier (if applicable)
- Information: network packets
- Information security attributes: IP address and MAC address source identifier, IP address and MAC address destination identifier, protocol, packet length, Precedence, DSCP Value, DHCP Server and interfaces configured as trusted].

FDP_IFF.1.2 The TSF shall permit an information flow between a controlled subject and controlled information via a controlled operation if the following rules hold: [If the configured access control lists permit the information flow based on a combination of subject security attributes and information security attributes, then the network packets are allowed to flow.].

FDP_IFF.1.3 The TSF shall enforce the [none].

FDP_IFF.1.4 The TSF shall explicitly authorise an information flow based on the following rules:

- DHCP traffic received on interfaces configured as trusted is always allowed to pass, or
- ARP traffic received on interfaces configured as trusted is always allowed to pass].

FDP_IFF.1.5 The TSF shall explicitly deny an information flow based on the following rules: [

For IP Network Traffic Flows:

- The TOE denies IP traffic flow when the IP address and MAC address of the traffic are not identified as a valid combination either through IP Source Guard/Traffic Storm/DHCP Snooping/Dynamic ARP Inspection policies or administrative configuration;
- For IP traffic, if the security attributes do not match an administratively configured RACL or VACL, the traffic flow is denied; or
- If the IP traffic security attributes do not map to a configured VRF, the traffic flow is denied;

For Non-IP Network Traffic Flows:

• For Non-IP traffic, if security attributes do not match an administratively configured RACL, PACL, or VACL, the traffic flow is denied].

5.4.3.3 FDP_RIP.2 Full Residual Information Protection

FDP_RIP.2.1 The TSF shall ensure that any previous information content of a resource is made unavailable upon the [deallocation of the resource from] all objects.

5.4.4 Identification and authentication (FIA)

5.4.4.1 FIA_PMG_EXT.1 Password Management

FIA_PMG_EXT.1.1 The TSF shall provide the following password management capabilities for administrative passwords:

5.4.4.2 FIA UIA EXT.1 User Identification and Authentication

FIA_UIA_EXT.1.1 The TSF shall allow the following actions prior to requiring the non-TOE entity to initiate the identification and authentication process:

- Display the warning banner in accordance with FTA TAB.1;
- [no other services.]

FIA_UIA_EXT.1.2 The TSF shall require each administrative user to be successfully identified and authenticated before allowing any other TSF-mediated action on behalf of that administrative user.

5.4.4.3 FIA UID.2 User identification before any action

FIA_UID.2.1 The TSF shall require each user to be successfully identified before allowing any other TSF-mediated actions on behalf of that user.

5.4.4.4 FIA UAU EXT.2 Extended: Password-based Authentication Mechanism

FIA_UAU_EXT.2.1 The TSF shall provide a local password-based authentication mechanism, [remote password-based authentication via RADIUS or TACACS+] to perform administrative user authentication.

5.4.4.5 FIA_UAU.7: Protected authentication feedback

FIA_UAU.7.1 The TSF shall provide only [*obscured feedback*] to the user while the authentication is in progress.

5.4.5 Security Management (FMT)

5.4.5.1 FMT_MSA.1 Management of security attributes

FMT_MSA.1.1 The TSF shall enforce the [TSF Management SFP] to restrict the ability to [[read, write]] the security attributes [defined within administratively configured ACLs policy rules and IP Source Guard/Traffic Storm/DHCP Snooping/Dynamic ARP Inspection policies as described in Table 19] to [the roles/operations defined in Table 19 below].

Role	Operations
network-admin	read, write operations for all security attributes defined within administratively
(Resident on the Nexus 5600	configured ACLs policy rules and IP Source Guard/Traffic Storm/DHCP
Switch)	Snooping/Dynamic ARP Inspection policies.
	read, write operations for all security attributes defined within administratively
	configured ACLs policy rules IP Source Guard/Traffic Storm/DHCP
	Snooping/Dynamic ARP Inspection policies.
network-operator (Resident	Read operations for all security attributes defined within administratively
on the Nexus 5600 Series	configured ACLs policy rules and IP Source Guard/Traffic Storm/DHCP
Switch)	Snooping/Dynamic ARP Inspection policies.
	read operations for all security attributes defined within administratively
	configured ACLs policy rules and IP Source Guard/Traffic Storm/DHCP
	Snooping/Dynamic ARP Inspection policies.
Administrator defined role(s)	read, write operations consistent with the role definitions.
(Resident on the Nexus 5600	
Series Switch)	

Table 19: TSF Management SFP

5.4.5.2 FMT MSA.3 Static attribute initialisation

FMT_MSA.3.1 The TSF shall enforce the [*TSF Management SFP*] to provide [<u>restrictive</u>] default values for security attributes that are used to enforce the SFP.

FMT_MSA.3.2 The TSF shall allow the [*no role*] to specify alternative initial values to override the default values when an object or information is created.

5.4.5.3 FMT_MTD.1 Management of TSF data

FMT_MTD.1.1 The TSF shall restrict the ability to [[read, write]] the [TSF Data described in the table below] to [the roles identified in the table below].

Role	Operation	TSF Data
Nexus 5600 Series Data		
network-admin	Read, write	All Nexus 5600 Series configuration data This includes cryptographic related Nexus 5600 Series configuration data.
network-operator	read	All Nexus 5600 Series configuration data.

Table 20: Roles and operations on TSF Data

Role	Operation	TSF Data
		This includes cryptographic related Nexus
		5600 Series configuration data.
Administratively configured Nexus	Read	Nexus 5600 Series configuration data which
5600 Series roles with "read"		can be read by the commands, features, and
privileges		feature groups for which the role is
		authorized to access. This includes
		cryptographic related Nexus 5600 Series
		configuration data.
Administratively configured Nexus	Write	Nexus 5600 Series configuration data which
5600 Series roles with "write"		can be written by the commands, features, and
privileges		feature groups for which the role is
		authorized to access. This includes
		cryptographic related Nexus 5600 Series
		configuration data.

5.4.5.4 FMT_SMF.1 Specification of Management Functions

FMT_SMF.1.1 The TSF shall be capable of performing the following management functions: [

- *Ability to administer the TOE locally and remotely;*
- Ability to configure the list of TOE-provided services available before an entity is identified and authenticated, as specified in FIA_UIA_EXT.1;
- Ability to configure the cryptographic functionality.]

5.4.5.5 FMT_SMR.1 Security roles

FMT_SMR.1.1 The TSF shall maintain the roles [network-admin (CLI role), network-operator(CLI role), and Administrator defined role(s) (CLI role).]

FMT_SMR.1.2 The TSF shall be able to associate users with roles.

5.4.6 Protection of the TSF (FPT)

5.4.6.1 FPT APW EXT.1 Extended: Protection of Administrator Passwords

FPT_APW_EXT.1.1 The TSF shall store passwords in non-plaintext form.

FPT_APW_EXT.1.2 The TSF shall prevent the reading of plaintext passwords.

5.4.6.2 FPT_STM.1 Reliable time stamps

FPT_STM.1.1 The TSF shall be able to provide reliable time stamps.

5.4.6.3 FPT_TST_EXT.1: TSF Testing

FPT_TST_EXT.1.1 The TSF shall run a suite of self-tests during initial start-up (on power on) to demonstrate the correct operation of the TSF.

5.4.7 TOE Access (FTA)

5.4.7.1 FTA SSL.4 User-initiated Termination

FTA_SSL.4.1 The TSF shall allow user-Administrator-initiated termination of the user's Administrator's own interactive session.

5.4.7.2 FTA TAB.1 Default TOE Access Banners

FTA_TAB.1.1 Before establishing a user session, the TSF shall display an advisory warning message regarding unauthorised use of the TOE.

5.4.8 Trusted Path/Channels (FTP)

5.4.8.1 FTP TRP.1 Trusted Path

FTP_TRP.1.1 The TSF shall provide a communication path between itself and [remote] **administrators users** that is logically distinct from other communication paths and provides assured identification of its end points and protection of the communicated data from [disclosure].

FTP_TRP.1.2 The TSF shall permit [remote users administrators] to initiate communication via the trusted path.

FTP_TRP.1.3 The TSF shall require the use of the trusted path for [[all remote administrative actions]].

5.5 TOE SFR Hierarchies and Dependencies

This section of the Security Target demonstrates that the identified TOE and IT Security Functional Requirements include the appropriate hierarchical SFRs and dependent SFRs. The following table lists the TOE Security Functional Components and the Security Functional Components each are hierarchical to and dependent upon and any necessary rationale.

Not applicable in the Rationale column means the Security Functional Requirement has no dependencies and therefore, no dependency rationale is required. Satisfied in the Rationale column means the Security Functional Requirements dependency was included in the ST.

Table 21: TOE Security Functional Requirements Dependency Rationale

SFR	Dependencies	Rationale
FAU_GEN.1	FPT_STM.1	Met by FPT_STM.1
FAU_GEN.2	FAU_GEN.1	Met by FAU_GEN.1
	FIA_UID.1	FIA_UID.2
FAU_STG.1	FAU_GEN.1	Met by FAU_GEN.1

SFR	Dependencies	Rationale
FCS_CKM.1	[FCS_CKM.2 or	Met by FCS_COP.1
TCS_CRW.1	FCS_COP.1]	Wict by Tes_eor.1
	FCS CKM.4	Mot by ECS CVM 4
EGG GVM 4	_	Met by FCS_CKM.4
FCS_CKM.4	[FDP_ITC.1 or	Met by FCS_CKM.1
	FDP_ITC.2 or	
777 777	FCS_CKM.1]	
FCS_COP.1	[FDP_ITC.1 or	Met by FCS_CKM.1
	FDP_ITC.2 or	
	FCS_CKM.1]	
	FCS_CKM.4	Met by FCS_CKM.4
FCS_RBG_EXT.1	No Dependencies	Not applicable.
FCS_SSH_EXT.1	FCS_COP.1	Met by FCS_COP.1
FDP_IFC.1	FDP_IFF.1	Met by FDP_IFF.1
FDP IFF.1	[FDP IFC.1 or	Met by FDP_IFC.1 and
121	FDP_IFC.1]	FMT MSA.3
	FMT_MSA.3	
FDP_RIP.2	No Dependencies	Not applicable.
ELA DMC EVT 1	No Donos donoico	Nat and balls
FIA_PMG_EXT.1	No Dependencies	Not applicable.
FIA_UIA_EXT.1	FTA_TAB.1	Not applicable.
FIA_UID.2	No Dependencies	Not applicable.
FIA_UAU_EXT.2	No Dependencies	Not applicable.
TIA_UAU_EXT.2	No Dependencies	Not applicable.
FIA_UAU.7	FIA_UAU.1	Met by
		FIA_UAU_EXT.2
		FIA_UAU_EXT.2 is
		modeled after
		FIA_UAU.2 which is
		hierarchical to
		FIA_UAU.1 and
		therefore meets the
		dependency.
FMT_MSA.1	[FDP_ACC.1, or	Not applicable as the
	FDP_IFC.1]	TSF Management SFP
		is defined in Table 19
		instead of in a separate
		SFR.
	FMT_SMR.1	Met by FMT_SMR.1
	FMT_SMF.1	Met by FMT_SMF.1
FMT_MSA.3	FMT_MSA.1	Met by FMT_MSA.1
	FMT_SMR.1	Met by FMT_SMR.1
FMT_MTD.1	FMT_SMF.1	Met by FMT_SMF.1
_	FMT_SMR.1	Met by FMT_SMR.1
FMT_SMF.1	No Dependencies	Not applicable.
FMT_SMR.1	FIA_UID.1	Met by FIA_UID.2
FPT_APW_EXT.1	No Dependencies	Not applicable.
FPT_STM.1	No Dependencies	Not applicable.
	•	

SFR	Dependencies	Rationale
FPT_TST_EXT.1	No Dependencies	Not applicable.
FTA_SSL.4	No Dependencies	Not applicable.
FTA_TAB.1	No Dependencies	Not applicable.
FTP_TRP.1	No Dependencies	Not applicable.

5.6 Extended TOE Security Functional Components Definition

This Security Target includes Security Functional Requirements (SFR) that are not drawn from existing CC Part 2. The Extended SFRs are identified by having a label '_EXT' after the requirement name for TOE SFRs. The structure of the extended SFRs is modeled after the SFRs included in CC Part 2. The structure is as follows:

- A. Class The extended SFRs included in this ST are part of the identified classes of requirements.
- B. Family The extended SFRs included in this ST are part of several SFR families
- C. Component The extended SFRs are not hierarchical to any other components, though they may have identifiers terminating on other than "1". The dependencies for each extended component are identified in the TOE SFR Dependencies section of this ST below.
- D. The management requirements, if any, associated with the extended SFRs are incorporated into the Security management SFRs defined in this ST.
- E. The audit requirements, if any, associated with the extended SFRs are incorporated into the Security audit SFRs defined in this ST.
- F. The dependency requirements, if any, associated with the extended SFRs are identified in the dependency rationale and mapping section of the ST (Table 21).

Table 22 Extended Components Rationale

Component	Rationale
FCS_RBG_EXT.1	This SFR was modeled from the Protection Profile for Network Devices v1.1 (NDPP) – where it is defined as a requirement specific to the random bit generation for the key derivation Compliance to the NDPP is not being claimed and the SFR has been adapted in this ST to support the TOE's implementation of the protocol as well as the specifics detailed in the NDPP. Given that this is a validated US Government Protection Profile the rationale for use of this extended requirement is deemed acceptable.
FCS_SSH_EXT.1	This SFR was modeled from the NDPP – where it is defined as a requirement specific to SSH protocol supported by the TOE. The SSH protocol is used to secure communications between the TOE and the endpoints; mainly remote administration. Securing the communication channel provides interoperability and resistance to cryptographic attack by means of two-way authentication of each endpoint. Compliance to the NDPP is not being claimed and the SFR has been adapted in this ST to support the TOE's implementation of the protocol as well as the specifics detailed in the NDPP. Given that this is a validated US Government Protection Profile the rationale for use of this extended requirement is deemed acceptable.
FIA_PMG_EXT.1	This SFR was modeled from the NDPP – where it is defined as a requirement for TSF password complexity rules for TOE administrators. FIA_PMG_EXT.1 was used to distinguish that the password quality parameters are required for <i>administrator</i> passwords and not <i>user</i> passwords. The FIA_SOS.1 SFR in the CC Part 2 does not distinguish between administrator

Component	Rationale
	and user password quality parameters. In addition, this extended SFR provides for password management capabilities of administrative passwords that the CC Part 2 SFR does not provide. Compliance to the NDPP is not being claimed and the SFR has been adapted in this ST to support the TOE's authentication security functionality. Given this is a validated US Government Protection Profile the rationale for use of this extended requirement is deemed acceptable.
FIA_UIA_EXT.1	This SFR was modeled from the NDPP – where it is defined as a requirement for TSF actions allowed prior to identification and authentication of an authorized administrator. Compliance to the NDPP is not being claimed and the SFR has been adapted in this ST to support the TOE's identification and authentication security functionality. Given this is from a validated US Government Protection Profile the rationale for use of this extended requirement is deemed acceptable.
FIA_UAU_EXT.2	This SFR was modeled from the NDPP – where it is defined as a requirement for TSF user authentication. Compliance to the NDPP is not being claimed and the SFR has been adapted in this ST to support the TOE's authentication security functionality. Given this is from a validated US Government Protection Profile the rationale for use of this extended requirement is deemed acceptable.
FPT_APW_EXT.1	This SFR was modeled from NDPP – where it is defined as a requirement for the TSF to not store passwords in plaintext. Compliance to the NDPP is not being claimed and the SFR has been adapted in this ST to support the TOE's authentication security functionality. Given this is a validated US Government Protection Profile the rationale for use of this extended requirement is deemed acceptable.
FPT_TST_EXT.1	This SFR was modeled from NDPP – where it is defined as a requirement for TSF self-tests of the TOE during initialization (on bootup) that allows for the detection of failures of the underlying security mechanisms prior to the TOE becoming operational. Compliance to the NDPP is not being claimed and the SFR has been adapted in this ST to support the TOE's comprehensive set of self-tests. Given this is from a validated US Government Protection Profile the rationale for use of this extended requirement is deemed acceptable.

5.6.1 Security Assurance Requirements Rationale

This Security Target claims conformance to EAL2. This target was chosen to ensure that the TOE has a moderate level of assurance in enforcing its security functions when instantiated in its intended environment which imposes no restrictions on assumed activity on applicable networks. The TOE satisfies the identified assurance requirements. This section identifies the Assurance Measures applied by Cisco to satisfy the assurance requirements. The table below lists the details.

5.7 Assurance Measures

The TOE satisfies the identified assurance requirements. This section identifies the Assurance Measures applied by Cisco to satisfy the assurance requirements. The table below lists the details.

Table 23: Assurance Measures for EAL2

Component	How requirement will be met
ADV_ARC.1	The architecture description provides the justification how the security functional
	requirements are enforced, how the security features (functions) cannot be bypassed, and how
	the TOE protects itself from tampering by untrusted active entities. The architecture
	description also identifies the system initialization components and the processing that occurs
	when the TOE is brought into a secure state (e.g. transition from a down state to the initial
	secure state (operational).it'
ADV_FSP.2	The functional specification describes the external interfaces of the TOE; such as the means
	for a user to invoke a service and the corresponding response of those services. The
	description includes the interface(s) that enforces a security functional requirement, the
	interface(s) that supports the enforcement of a security functional requirement, and the
	interface(s) that does not enforce any security functional requirements. The interfaces are described in terms of their purpose (general goal of the interface), method of use (how the
	interface is to be used), parameters (explicit inputs to and outputs from an interface that
	control the behavior of that interface), parameter descriptions (tells what the parameter is in
	some meaningful way), and error messages (identifies the condition that generated it, what
	the message is, and the meaning of any error codes). The development evidence also contains
	a tracing of the interfaces to the SFRs described in this ST.
ADV_TDS.1	The TOE design describes the TOE security functional (TSF) boundary and how the TSF
	implements the security functional requirements. The design description includes the
	decomposition of the TOE into subsystems, thus providing the purpose of the subsystem, the
	behavior of the subsystem and the actions the subsystem performs. The description also
	identifies the subsystem as SFR (security function requirement) enforcing, SFR supporting,
	or SFR non-interfering; thus identifying the interfaces as described in the functional
	specification. In addition, the TOE design describes the interactions among or between the
1 GD 0 DT 1	subsystems; thus providing a description of what the TOE is doing and how.
AGD_OPE.1	The Administrative Guide provides the descriptions of the processes and procedures of how
	the administrative users of the TOE can securely administer the TOE using the interfaces that
AGD_PRE.1	provide the features and functions detailed in the guidance.
AGD_FRE.1	The Installation Guide describes the installation, generation, and startup procedures so that the users of the TOE can put the components of the TOE in the evaluated configuration.
ALC_CMC.2	The Configuration Management (CM) document(s) describes how the consumer (end-user) of
ALC_CMS.2	the TOE can identify the evaluated TOE (Target of Evaluation). The CM document(s),
TILE_CIVID.2	identifies the configuration items, how those configuration items are uniquely identified, and
	the adequacy of the procedures that are used to control and track changes that are made to the
	TOE. This includes details on what changes are tracked, how potential changes are
	incorporated, and the degree to which automation is used to reduce the scope for error.
	Cisco uniquely identifies configuration items and each release of the TOE has a unique
	reference. The Configuration Management documentation contains a configuration item list.
ALC_DEL.1	Cisco documents the delivery procedure for the TOE to include the procedure on how to
	download certain components of the TOE from the Cisco website and how certain
	components of the TOE are physically delivered to the user. The delivery procedure detail
	how the end-user may determine if they have the TOE and if the integrity of the TOE has
	been maintained. Further, the delivery documentation describes how to acquire the proper
AFFE GGYY 1	license keys to use the TOE components.
ATE_COV.1	The Test document(s) consist of a test plan describes the test configuration, the approach to

Component	How requirement will be met
ATE_FUN.1	testing, and how the TOE security functionality interfaces (TSFI) has been tested against its
	functional specification as described in the TOE design and the security architecture
	description. The test document(s) also include the test cases/procedures that show the test
	steps and expected results, specify the actions and parameters that were applied to the
	interfaces, as well as how the expected results should be verified and what they are. Actual
	results are also included in the set of Test documents.
ATE_IND.2	Cisco will provide the TOE for testing.
AVA_VAN.2	Cisco will provide the TOE for testing.

6 TOE SUMMARY SPECIFICATION

6.1 TOE Security Functional Requirement Measures

This chapter identifies and describes how the Security Functional Requirements identified above are met by the TOE.

Table 24 How TOE SFRs are Met

TOE SFRs	How the SFR is Met
FAU_GEN.1	The TOE generates an audit record that is stored internally within the TOE whenever an audited event occurs. The types of events that cause audit records to be generated include, cryptography related events, events related to the enforcement of information flow policies, identification and authentication related events, and administrative events (the specific events and the contents of each audit record are listed in Table 16. Each of the events is specified in the syslog which is stored internal to the TOE in enough detail to identify the user for which the event is associated, when the event occurred, where the event occurred, the outcome of the event, and the type of event that occurred.
	The administrative configuration of RACLs, PACLs, and VACLS contain an option to enable auditing. If auditing is enabled, each time traffic that matches a configured RACL, PACL, or VACL enters or leaves the Nexus 5600 Series switch an audit record is generated. The type of information recorded depends on what type of ACL is met and the action applied to the traffic. A full list of the contents of the generated audit information can be found in the table associated with FAU_GEN.1.
	Each time an administrative user logs into or off of the Nexus 5600 Series switch, an audit record is generated. The audit record contains the Day of Week, the Date, the Action, the User ID, and terminal information (where applicable) of the user logging into the Nexus 5600 Series switch. Whenever an administrative user make a configuration change to the Nexus 5600 Series switch, an audit record is generated on a per-command basis. Likewise, the audit record contains the Day of Week, the Date, the Action, the User ID, the outcome of the event, and terminal information (where applicable) of the user making the configuration change.
	Auditing cannot be globally disabled and is automatically available upon the startup of the TOE. As a result, there is no auditable event that captures the startup and shutdown of the audit function. Therefore, the first audit event on startup and the last audit event on shutdown of the TOE are the designated startup and shutdown audit events.
	Example audit events are included below:
	Fri May 30 13:21:22 2014:type=update:id=64.103.212.160@pts/0:user=admin :cmd=configure terminal ; username test123 password ******* role network-admin (SUCCESS)
EAN GENA	In the above log event a date and timestamp is displayed as well as an event description "cmd=configure terminal". The subject identity where a command is directly run by a user is displayed "user=admin." The outcome of the command is displayed: "SUCCESS".
FAU_GEN.2	The TOE shall ensure that each auditable event is associated with the user that triggered the event and as a result they are traceable to a specific user. For example a human user, user identity, or related session ID would be included in the audit record. For an IT entity or device, the IP address, MAC address, host name, or other configured identification is presented. A sample audit record is below:
	Fri May 30 13:21:22 2014:type=update:id=64.103.212.160@pts/0:user=admin:cmd=deleted

TOE SFRs	How the SFR is Met
	user test123
FAU_STG.1	Access to the audit records stored on the TOE is only through a TSF Mediated interface. Only users explicitly authorized to access the audit records are given access to the audit records. There is no interface which may be used to perform audit record modification. In addition, logs can only be cleared by an authorized administrator.
	For the Nexus 5600 Series, logs are written to DRAM, NVRAM, and flash. By default, system messages of severity 0, 1, or 2 (emergency, alert, or critical) are logged to NVRAM (#show log nvram). Additionally by default, system messages are written to DRAM log:messages (#show log) and to the flash (#show logging logfile) at logging level 5 (which includes levels 0-5) with up to 4 MB size.
	The logging logfile global configuration command enables copying of system messages to an internal log file in flash, allows for setting the level of logging (0-7) which by default is level 5, and optionally sets the size of the file as well as the name of the log file.
	The AAA logs that audit administrator actions on the TOE are stored separately in the AAA accounting log. All log locations are protected from modification and unauthorized deletion through the roles assigned to authorized administrators. The logging to NVRAM and flash provide persistent logging data after a system reload. By default, the logs are circular and once the log files reach capacity of the flash storage, they are overwritten. With NX-OS, there is logging of event-histories that run in the background. The event-history log size is configurable.
FCS_CKM.1	The TOE generates cryptographic keys for Diffie-Hellman key establishment (conformant to NIST SP 800-56A) and for RSA key establishment schemes (conformant to NIST SP 800-56B). Diffie-hellman is used to generate the key that will secure the SSH sessions. The TOE complies with section 5.6 and all subsections regarding asymmetric key pair generation and key establishment in the NIST SP 800-56A. The TOE complies with section 6 and all subsections regarding RSA key pair generation and key establishment in the NIST SP 800-56B.
	The HMAC-SHA1 is used for the key generation in authenticating the RADIUS and PAC communications. HMAC-1 is also used to ensure data integrity during SSH sessions.
FCS_CKM.4	The TOE meets all requirements specified in FIPS 140-2 for destruction of keys and Critical Security Parameters (CSPs) in that none of the symmetric keys, pre-shared keys, or private keys are stored in plaintext form.
	Through the implementation of cryptographic module, the TOE zeroizes all of the cryptographic keys used within the TOE after the key is no longer of use to the TOE. The key and CSP zeroization capabilities of the TOE have been verified as part of the TOE's FIPS 140-2 validation. See Table 6 and Table 30 for more information.
	The cryptographic key destruction is used as follows: • After TOE administration via SSH/SFTP is completed, the tunnel is torn down and the session key is overwritten.
FCS_COP.1	The TOE provides symmetric encryption and decryption capabilities using AES in CBC, ECB, and GMAC modes (128 and 256 bits) as described in FIPS PUB 197, NIST SP 800-38A and NIST SP 800-38D. AES is implemented in the following protocols: SSHv2. Through the implementation of the FIPS validated algorithms, the TOE provides AES encryption and decryption in support of SSHv2 for secure communications. Management of the cryptographic algorithms is provided through the CLI with auditing of those commands. AES data encryption is the encryption/decryption option that is used within SSHv2 communications. Specifically, AES is used to encrypt SSHv2 session traffic.

TOE SFRs	How the SFR is Met
	AES - Provides data protection using symmetric encryption and decryption for SSH/SFTP
	communications.
	SHA- hashing - Provides the hashing protection required by the SSH protocol. SHA256 is used for password hashing.
	RSA: This provides the asymmetric encryption used as part of the session setup process for SSH communications.
	DSA: Provides data protection using symmetric encryption and decryption for SSH/SFTP communications.
	HMAC-SHA: Is used to ensure the integrity of the SSHv2 session.
FCS_RBG_EXT.1	The TOE implements a NIST-approved AES-CTR Deterministic Random Bit Generator (DRBG), as specified in FIPS Pub 140-2 Annex C: X9.31 Appendix 2.4 using AES. The TOE models provide a software based entropy source as described in FCS_RBG_EXT.1. The DRBG is seeded with a minimum of 128 bits of entropy that is at least equal to the greatest security strength of the keys and hashes that it will generate.
FCS_SSH_EXT.1	The TOE implements SSHv2 (telnet is disabled in the evaluated configuration). SSHv2 sessions are limited to an administrator configurable session timeout period, and will be rekeyed upon request from the SSH client. The key exchange methods used by the TOE is a configurable option
	The TOE implementation of SSHv2 supports the following:
	 local password-based authentication for administrative users accessing the TOE through SSHv2, and optionally supports deferring authentication to a remote AAA server.
	 encryption algorithms, AES-CBC-128, AES-CBC-256 to ensure confidentiality of the session.
	 hashing algorithms HMAC-SHA-1 or HMAC-SHA-96 to ensure the integrity of the session.
FDP_IFC.1	The TOE enforces the <i>Virtual and Distributed Switch Information Flow Control</i> policies on network traffic (IPv4, IPv6 and non-IP) received by the Nexus 5600 Series interfaces including any Nexus Layer 3 interface, VLAN interfaces, Physical Layer 3 interfaces, Layer 3 Ethernet subinterfaces, Layer 3 Ethernet port-channel subinterfaces, Layer 3 Ethernet port-channel subinterfaces, Tunnels, Management interfaces, Layer 2 interfaces, or Layer 2 Ethernet port-channel interfaces. Each information flow is controlled by the supervisor (permit, drop, ignore) via the ACLs while the network traffic is mediated via the I/O network module ports. The TOE makes an information flow decision to Permit traffic flow, Deny traffic flow, Redirect the traffic to an interface, Deny traffic flow and log a copy of the traffic, Disable the ingress interface, or Create DHCP binding table.
	Whenever an endpoint device attempts to send network traffic to the TOE protected network, the TOE verifies that the posture, or state, of the endpoint devices complies with the administratively configured security policies before the endpoint device can send network traffic to TOE protected resources. For endpoint devices that comply with the administratively configured policies, the TOE permits the network traffic to flow to the TOE protected resource in the network. For endpoint devices that do not comply with administratively configured security policies, the TOE either denies the traffic flow or quarantines the Traffic flow to access to the TOE protected network that is sufficient only for remediation. After remediation the TOE checks the posture of the device again.
FDP_IFF.1	Whenever network traffic (both IP and non-IP traffic) is received by one of the Nexus 5600 Series interfaces, the TOE applies administratively configured information flow policies to the traffic in the following order,

TOE SFRs	How the SFR is Met								
	Port Security/IP Source Guard/Traffic Storm/DHCP Snooping/Dynamic ARP Inspection (all applied at the same time)								
	2. PACL MAC ACLs								
	3. VRFs								
	4. VACL IP/MAC ACLs								
	5. RACL IP/MAC ACLs								
	The specific rules associated with each policy are, as follows:								
	Port Security An administrator can configure the Nexus 5600 Series switch to allow inbound traffic from only a restricted set of MAC addresses. This policy can be applied to Layer 2 Access Ports, Layer 2 Trunk Ports, or Layer 2 SPAN Source Ports. The Nexus 5600 Series switch makes an information flow decision to permit, deny, or disable the port whenever traffic is received on the port. The TOE makes the information decision based on the following,								
	 The source MAC address is administratively configured as secure for the Nexus 5600 Series interface, or, 								
	 The source MAC address is dynamically identified as secure by the TOE. A source MAC address is considered secure if the following criteria is met, 								
	 The Nexus 5600 Series has not reached any connection maximums; 								
	 The source MAC address has not already been secured for another port within the same VLAN 								
	 And, the network traffic flow is not denied by any IP Source Guard/Traffic Storm/DHCP Snooping/Dynamic ARP Inspection policies 								
	■ If a Nexus 5600 Series interface receives network traffic from a source MAC address that is not identified as secure, one of the following actions takes place, the ingress port is shutdown or the network traffic is denied								
	IP Source Guard IP Source Guard is a per-interface traffic filter that permits IP traffic only when the IP address and MAC address of each packet matches. The IP Source Guard information flow policy is applied to the layer 2 interfaces of the Nexus 5600 Series switch. If the TOE determines that the IP address and MAC address of the traffic does not come from the same source the TOE will deny the network traffic flow. The following rules are enforced by the TOE for this information flow policy,								
	 Network traffic flow is permitted if the Source IP address and MAC address combination are administratively configured as a valid combination, or, 								
	 The Source IP address and MAC address combination were previously identified as a valid combination by the TOE through DHCP Snooping 								
	 And, the network traffic flow is not denied by any Port Security/Traffic Storm/DHCP Snooping/Dynamic ARP Inspection policies 								
	Traffic Storm Traffic storm control allows an administrator to monitor the levels of the incoming traffic to a Nexus 5600 Series switch layer 2 interface over a 1-second interval. During this interval, the traffic level, which is a percentage of the total available bandwidth of the port, is compared with the administratively configured traffic storm control level. When the ingress traffic								

TOE SFRs How the SFR is Met reaches the traffic storm control level that is configured on the port, traffic storm control denies the traffic flow until the interval ends. The TOE enforces the following traffic storm rules. Network traffic flow is permitted if the bandwidth used by the combination of Broadcast, Unicast, and Multicast Traffic on a given port does not exceed the administratively configured threshold of available bandwidth for that interface port over a one second time frame And, the network traffic flow is not denied by any IP Source Guard/Port Security/DHCP Snooping/Dynamic ARP Inspection policies Network traffic flow is denied when the bandwidth used by the combination of Broadcast, Unicast, and Multicast Traffic on a given port exceeds the administratively configured threshold of available bandwidth for that interface port over a one second time frame **DHCP Snooping** The Nexus 5600 Series switch provides the ability to validate DHCP messages received from untrusted sources and prevent invalid DHCP messages from passing. The Nexus 5600 Series switch builds a database from information collected by valid DHCP requests. The Nexus 5600 Series switch then uses the information obtained from the valid DHCP requests to verify the validity of ARP requests received by untrusted sources by checking the collected IP-to-MAC address mapping. Traffic that is identified as valid ARP requests are allowed to pass. Packets identified as invalid ARP traffic are dropped. These services can be administratively turned on and off. The following rules are enforced by the TOE. The Nexus 5600 Series switch permits DHCP traffic to flow unless any of the following conditions occur (in which case the traffic flow is denied): The Nexus 5600 Series switch receives a DHCP response packet (such as DHCPACK, DHCPNAK, or DHCPOFFER packet) on an untrusted interface. The Nexus 5600 Series receives a packet on an untrusted interface, and the source MAC address and the DHCP client hardware address do not match. This check is performed only if the DHCP snooping MAC address verification option is turned on. The Nexus 5600 Series receives a DHCPRELEASE or DHCPDECLINE message from an untrusted host with an entry in the DHCP snooping binding table, and the interface information in the binding table does not match the interface on which the message was received. And, the network traffic flow is not denied by any IP Source Guard/Traffic Storm/Port Security/Dynamic ARP Inspection policies **Dynamic ARP Inspection** Dynamic ARP Inspection ensures that only valid ARP requests and responses are relaved. When DAI is enabled the Nexus 5600 Series switch performs these information flows: The TOE permits ARP traffic flows received on an untrusted Nexus 5600 Series switch interface to the appropriate destination if a valid IP-to-MAC address binding exists within the DHCP binding table And, the network traffic flow is not denied by any IP Source Guard/Traffic Storm/DHCP Snooping/Port Security policies

PACLs

DHCP binding table

When non-IP network traffic that meets an administratively configured PACL MAC ACL is

The TOE denies ARP traffic flows received on an untrusted Nexus 5600 Series switch interface if a valid IP-to-MAC address binding does not exist within the

TOE SFRs How the SFR is Met

received on Layer 2 interfaces or Layer 2 Ethernet port-channel interfaces, the Nexus 5600 Series switch makes an information flow decision to either permit or deny the traffic. Traffic is permitted or denied, as follows,

- Ingress Non-IP traffic with security attributes that match an administratively configured PACL permit policy for non-IP traffic rule is allowed to flow, or,
- Ingress Non-IP traffic with security attributes that match an administratively configured deny policy rule is not permitted. The PACL permit/deny polices for non-IP traffic are comprised of a combination of information attributes and a permit/deny operation. The information attributes that are available for the creation of PACL permit/deny policies for non-IP traffic include: Source MAC address, Destination MAC address, Protocol, Class of Service (COS), VLAN ID

VRFs

The Nexus 5600 Series switch provides the ability for an administrative user to configure VRFs for incoming IP traffic. For IP traffic that is received by the Nexus 5600 Series interfaces, the Nexus 5600 Series switch verifies which VRF the traffic is associated with and forwards the traffic in a manner consistent with the routing table associated with the VRF. There is no way for the user to circumvent the configured VRFs. The following VRF related rules are applied to Network traffic.

 IP traffic with security attributes that map to a configured VRF will be forwarded through the Nexus 5600 Series switch TOE component per the VRF routing table

VACL IP/MAC ACLs

When network traffic that meets an administratively configured VACL IP ACL is received on VLAN interfaces, the Nexus 5600 Series switch makes an information flow decision to forward the traffic, redirect the traffic, drop the traffic, or drop the packet and create a log of the traffic is forwarded, redirected, dropped, or dropped and logged, as follows,

- IP traffic with security attributes that match an administratively configured permit policy rule is allowed to flow, or,
- IP traffic with security attributes that match an administratively configured deny
 policy rule is not permitted to flow. IP traffic with security attributes that match an
 administratively configured redirect policy rule is redirected to the specified
 interface, or,
- IP traffic with security attributes that match an administratively configured deny-and-log policy rule is not permitted to flow and a copy of the traffic is logged by the TOE. The permit/deny/redirect/deny-and-log polices (defined in VACL IP/MAC ACLs) for IP traffic described above are comprised of a combination of subject security attributes and information attributes and a permit/deny/redirect/deny-and-log operation. The subject attributes that are available for the creation of permit/deny/redirect/deny-and-log policies include: vlan-ID. The information attributes that are available for the creation of permit/deny/redirect/deny-and-log policies include: Source IP address, Destination IP address, Source port number, Destination port number, Protocol, ICMP message type, ICMP message code, IGMP message type, Packet length, Precedence, DSCP Value
- Non-IP traffic with security attributes that match an administratively configured permit policy rule is allowed to flow, or,
- Non-IP traffic with security attributes that match an administratively configured deny policy rule is not permitted to flow. Non-IP traffic with security attributes that match an administratively configured redirect policy rule is redirected to the specified interface, or,

TOE SFRs	How the SFR is Met
TOE SI'NS	
	Non-IP traffic with security attributes that match an administratively configured deny-and-log policy rule is not permitted to flow. The permit/deny/redirect/deny-and-log polices (defined in VACL IP/MAC ACLs) for non-IP traffic described above are comprised of a combination of subject security attributes and information attributes and a permit operation. The subject attributes that are available for the creation of these permit/deny/redirect/deny-and-log policies include: vlan-ID. The information attributes that are available for the creation of these permit/deny/redirect/deny-and-log policies include: Source MAC address, Destination MAC address, Protocol, Class of Service (COS), or VLAN ID
	RACL IP/MAC ACLs When network traffic that meets an administratively configured RACL or PACL IP ACL is received on VLAN interfaces, Physical Layer 3 interfaces, Layer 3 Ethernet subinterfaces, Layer 3 Ethernet, port-channel interfaces, Layer 3 Ethernet port-channel subinterfaces, Tunnels, Management interfaces, Layer 2 interfaces, or Layer 2 Ethernet port-channel interfaces, the Nexus 5600 Series switch makes an information flow decision to either permit or deny the traffic. Traffic is permitted or denied, as follows,
	 Ingress or egress IP traffic with security attributes that match an administratively configured RACL permit policy rule is allowed to flow, or,
	■ Ingress or egress IP traffic with security attributes that match an administratively configured RACL deny policy for IP traffic rule is not permitted. The RACL permit/deny polices for IP traffic are comprised of a combination of information attributes and a permit/deny operation. The information attributes that are available for the creation of RACL permit/deny policies include: Source IP address, Destination IP address, Source port number, Destination port number, Protocol, ICMP message type, ICMP message code, IGMP message type, Packet length, Precedence, DSCP Value Note: RACLs are applied to both ingress and egress traffic. PACLs are applied to only ingress traffic.
	Additionally, the following explicit authorize rules are enforced on information flows.
	 DHCP traffic received on interfaces configured as trusted is always allowed to pass, or,
	 ARP traffic received on interfaces configured as trusted is always allowed to pass. The following explicit deny rules are enforced on information flows. For IP Network Traffic Flows:
	 The TOE denies IP traffic flow when the IP address and MAC address of the traffic are not identified as a valid combination either through DHCP Snooping or administrative configuration, or,
	 For IP traffic, if the security attributes do not match an administratively configured RACL or VACL, the traffic flow is denied, or,
	 If the IP traffic security attributes do not map to a configured VRF, the traffic flow is denied For Non-IP Network Traffic Flows: For Non-IP traffic, if security attributes do not match an administratively configured RACL, PACL, or VACL, the traffic flow is denied
FDP_RIP.2	The TOE ensures that packets transmitted from the TOE do not contain residual information from data deallocated from previous packets. Packets that are not the required length use zeros for padding. Residual data is never transmitted from the TOE. Packet handling within memory buffers ensures new packets cannot contain portions of previous packets. Packet buffers are used to form a packet in software. The contents of the buffers are sent to the

TOE SFRs	How the SFR is Met
	ethernet driver with the appropriate addresses and 64 byte length packet that needs to be
	transmitted. Once the packet is sent and the buffers are deallocated, new packet data
	overwrites the old. If the outgoing packet has a size less than 64 bytes then the packet is
	padded so that it is 64 bytes in length. The buffers are deallocated and reused once the
	operation is over. This applies to both data plane traffic and administrative session traffic.
FIA_PMG_EXT.1	The TOE supports the local definition of users with corresponding passwords. The passwords
	can be composed of any combination of upper and lower case letters, numbers, and special characters (that include: "!", "@","#",_ "\$", "%", "%", "%", "%", "*", "(", and ")".
FIA_UIA_EXT.1	The TOE requires all users to be successfully identified and authenticated before allowing any
FIA_UAU_EXT.2	TSF mediated actions to be performed on behalf of that administrator user. Administrative
FIA_UID.2	access to the TOE is facilitated through the TOE's Nexus 5600 Series CLI. The TOE
	mediates all administrative actions through the CLI. Once a potential administrative user
	attempts to access the CLI of the TOE through either a directly connected console or remotely
	through an SSHv2 connection, the TOE prompts the user for a user name and password. Only
	after the administrative user presents the correct authentication credentials will access to the
	TOE administrative functionality be granted. No access is allowed to the administrative functionality of the TOE until an administrator is successfully identified and authenticated.
	Authentication may be provided via either:
	Remote authentication (facilitated by RADIUS or TACACS+ (provided by the)
	IT environment));
	Authentication against a local database.
FIA_UAU.7	When a user enters their password at the local console or via SSH, the TOE does not echo any
	of the characters of the password or any representation of the characters.
FMT_MSA.1	The TOE allows authenticated and authorized administrative users of the Nexus 5600 Series
	switch TOE component to Read, write ACLs policy and the Inspection policies as well as the
	attributes contained within the policy rules. The TOE allows access to the policy rules based
	on the permissions defined for the user's administratively assigned roles. Only users assigned
	a role with access privileges to the policy rules have any access. All other administrative users have no visibility into the existence of the policy rules. The TOE provides two ways to
	manage the ACL and Inspection policy rules and the security attributes within the policy rules,
	traditional rule configuration in which or new rules are applied and all connections are lost
	during configuration and atomic configuration which allows new configurations to be applied
	without losing current connections.
FMT_MSA.3	There are no default ACLs for the information flow control on the Nexus 5600 Series switch
_	TOE component. Without default ACLs and/or RACLS, packet flows are not allowed. This
	is a restrictive default policy. The TOE does allow other policies to be created. However,
	when the policies are removed, the default TOE information flow control policy is still
	restrictive.
FMT_MTD.1	The TOE provides the ability for administrators of the Nexus 5600 Series to access TOE
	configuration and audit data. Each of the predefined and administratively configured roles has
	either read or write access to the configuration and audit data. See the SFR definition in
DMT CMT	section 5 for details regarding the specific access available to each user role.
FMT_SMF.1	Through the administrative interface of the Nexus 5600 Series switch (CLI), the TOE facilitates the following administrative functions:
	 Configuration of RACL, PACL IP ACLs within the ACLs SFP – This functionality
	allows the configuration of RACL and PACL IP ACLs by an administrative user.
	 Configuration of VACL IP ACLs within the ACLs SFP – This functionality allows the configuration of VACL IP ACLs by an administrative user.
	 Configuration of PACL MAC ACLs within the ACLs SFP – This functionality

TOE SFRs	How the SFR is Met
	allows the configuration of PACL MAC ACLs by an administrative user.
	 Configuration of VACL MAC ACLs within the ACLs SFP - This functionality allows the configuration of VACL MAC ACLs by an administrative user.
	 Configuration of RBACs - This functionality allows the configuration of RBACs by an administrative user.
	 Configuration of Port Security within the ACLs SFP - This functionality allows the configuration of Port Security by an administrative user.
	 Configuration of IP Source Guard within the ACLs SFP - This functionality allows the configuration of IP Source Guard by an administrative user.
	 Configuration of Traffic Storm within the ACLs SFP - This functionality allows the configuration of Traffic Storm by an administrative user.
	 Configuration of Control Plane Policing within the Control Plane Policing/Rate Limiting SFP - This functionality allows the configuration of Control Plan Policing by an administrative user.
	 Configuration of Rate Limiting within the Control Plane Policing/Rate Limiting SFP This functionality allows the configuration of Rate limiting by an administrative user.
	 Reviewing audit records – This functionality allows Nexus 5600 Series audit records to be viewed by an administrative user.
	 Configuration of Nexus 5600 Series cryptographic services - This functionality allows the configuration of Nexus 5600 Series cryptographic by an administrative user.
	 Management of Users – This functionality allows the creation and configuration of users and the ability to assign roles to a specific user.
	 Review Nexus 5600 Series configuration - This functionality allows the administrative user to review the Nexus 5600 Series configuration.
FMT_SMR.1	Cisco NX-OS devices uses role-based access control (RBAC) for authorization. To enable NX-OS to be administered by the same TACACS+ servers that administer other Cisco IOS/IOS-XE devices, an authorized administrator can map the privilege levels configured on TACACS+ servers to user roles configured on Cisco NX-OS devices by using the 'feature privilege' command.
	The Nexus 5600 Series switch supports the following predefined roles:
	 network-admin – This role is a super administrative role. This role has read and write privileges for any configuration item on the Nexus 5600 Series switch.
	network-operator - This role has read access to the entire Cisco NX-OS device.
	The permissions associated with the predefined administrative roles cannot be modified. The TOE does allow, however, for the configuration of custom administrative roles on the Nexus 5600 Series switch. Access for the custom roles can be defined per command, feature (a group of command, or feature group (a collection of features).
	The permissions associated with the predefined administrative roles cannot be modified.
FPT_APW_EXT.1	The TOE prevents reading of cryptographic keys and passwords. Passwords are hashed with a SHA-256 hashing function and the hash value is stored.
	In this manner, the TOE ensures that plaintext user passwords will not be disclosed even to

TOE SFRs	How the SFR is Met
	administrators.
FPT_STM.1	The Nexus 5600 Series switch can provide hardware based timestamp that are used to provide that timestamp in audit records. The TOE provides the option to either use the internally generated time stamps or at the discretion of the administrator use an external time server to provide the time stamp.
	The TOE provides a source of date and time information for the router, used in audit timestamps. This function can only be accessed from within the configuration exec mode via the privileged mode of operation of the TOE. The clock function is reliant on the system clock provided by the underlying hardware.
FPT_TST_EXT.1	The TOE runs a suite of self-tests during initial start-up (power on or reboot) to verify its correct operation. On start-up the BIOS begins the power-on self-tests, memory test, and other operating system applications. As part of the self-tests detailed cryptographic tests are run by the TOE. The power-up self-tests are run at the cryptographic module initialization and continuous condition tests during operation. Input, output, and cryptographic functions cannot be performed while the cryptographic module is in a self-test or error state as the module is single threaded and will not return to the calling application until the power-up self-tests are complete. If the power-up self- tests fail subsequent calls to the module will fail and thus no further cryptographic operations are possible. If any of the self-tests fail, the TOE transitions into an error state. In the error state, all secure data transmission is halted and the TOE outputs status information indicating the failure.
	The following cryptographically self-tests tests are run:
	 AES Known Answer Test (Separate encrypt and decrypt) AES-CCM Known Answer Test (Separate encrypt and decrypt) AES-GCM Known Answer Test (Separate encrypt and decrypt) AES-CMAC Known Answer Test AES-CTMAC Known Answer Test DRBG Known Answer Test HASH_DRBG Known Answer Test CTR_DRBG Known Answer Test EC Dual_DRBG Known Answer Test EC Dual_DRBG Known Answer Test HMAC Known Answer Test HMAC Known Answer Test HMAC-SHA1 Known Answer Test HMAC-SHA224 Known Answer Test HMAC-SHA384 Known Answer Test HMAC-SHA3512 Known Answer Test HMAC-SHA512 Known Answer Test KAS ECC Primitive "Z" KAT RSA Known Answer Test (Separate sign and verify) SHA-1 Known Answer Test o Software Integrity Test (HMAC-SHA1) Conditional tests Pairwise consistency tests for RSA, DSA, and ECDSA Continuous random number generation test for approved DRBG. Critical Function Tests (applicable to the DRBG, as per SP800-90A, Section 11) Instantiate Test Generate Test Reseed Test Uninstantiate Test
FTA SSL.4	An administrator is able to exit out of both local and remote administrative sessions.
111_00D.1	administration to dot to entrough of court four that remote definitional tree beginning.

TOE SFRs	How the SFR is Met
FTA_TAB.1	The TOE displays a customizable login banner on the local and remote CLI management
	interface prior to allowing any administrative access to the TOE.
FTP_TRP.1	All remote administrative communications take place over a secure encrypted SSH session.
_	The SSH session is encrypted using AES encryption. A remote authorized administrator is
	able to initiate SSH communications with the TOE.

6.2 TOE Bypass and interference/logical tampering Protection Measures

The Nexus 5600 Series switch is a hardware appliance untrusted subjects. All administration and configuration operations are performed within the physical boundary of the TOE. Also, all TSP enforcement functions must be invoked and succeed prior to functions within the TSC proceeding.

The TOE has been designed so that all locally maintained TSF data can only be manipulated via the secured management interfaces, including CLI interface. There are no undocumented interfaces for managing the product.

All cards included in the TOE rely on the main Nexus 5600 Series switch for power, memory management, and access control. In order to access any portion of the Nexus 5600 switch, the Identification & Authentication mechanisms of the Nexus 5600 Series switch must be invoked and succeed.

No processes outside of the TOE are allowed direct access to any TOE memory. The TOE only accepts traffic through legitimate TOE interfaces. None of these interfaces provide any access to internal TOE resources.

The Nexus 5600 Series switch provides a secure domain for each VLAN to operate within. Each VLAN has its own forwarding plane resources that other VLANs within the same Nexus 5600 Series switch TOE component are not able to affect.

The Nexus 5600 Series switch provides a secure domain for each VRF to operate within. Each VRF has its own resources that other VRFs within the same Nexus 5600 Series switch TOE component are not able to affect.

Finally, the Nexus 5600 Series switch enforce ACLs and apply other network traffic security its interfaces before traffic passes into or out of the switch. The TOE controls every ingress and egress traffic flow. Policies are applied to each traffic flow. Traffic flow characterized as malicious (through administratively configured policies) are discarded and not permitted to circumvent the TOE. The TOE includes protections against various attacks, including, traffic burst, address spoofing, attempts to over load the TOE control plane, and others. The information flow defenses built into the TOE to counter these attacks, such as, Rate Limiting Policies, Control Plane Policing, Traffic Storm Policies, IP Source Guards, and Port Security, help prevent logical tampering of the TOE.

There are no unmediated traffic flows into or out of either component of the TOE (Nexus 5600 Series switch). The information flow policies identified in the SFRs are applied to all traffic

received and sent by the Nexus 5600 Series TOE component. Each communication including data plane communication, control plane communications, and administrative communications are mediated by the TOE. There is no opportunity for unaccounted traffic flows to flow into or out of the TOE.

This design, combined with the fact that only an administrative user with the appropriate role may access the TOE security functions, provides a distinct protected domain for the TOE that is logically protected from interference and is not bypassable.

6.3 Rationale for requirements/TOE Objectives

The security requirements are derived according to the general model presented in Part 1 of the Common Criteria. Specifically, the tables below illustrate the mapping between the security requirements and the security objectives and the relationship between the threats, policies and IT security objectives. This section identifies each Security Functional Requirement identified in Section 5, the TOE security objective(s) identified in Section 4 that addresses it, Table 25 and Table 26 provide the mapping and rationale for inclusion of each SFR in this ST.

6.4 Rationale for TOE Security Objectives

Table 25: SFR/Objectives Mappings

	O.DATA_FLOW_CONTROL	O.DISPLAY_BANNER	O.PROTECTED_COMMUNICATIONS	O.RESIDUAL_INFORMATION_CLEARING	O.SYSTEM_MONITORING	O.TOE_ADMINISTRATION	O.TSF_SELF_TEST
FAU_GEN.1					X		
FAU_GEN.2					X		
FAU_STG.1					X		
FCS_CKM.1			X				
FCS_CKM.4			X				
FCS_COP.1			X				
FCS_RBG_EXT.1			X				
FCS_SSH_EXT.1			X				

	× O.DATA_FLOW_CONTROL	O.DISPLAY_BANNER	O.PROTECTED_COMMUNICATIONS	O.RESIDUAL_INFORMATION_CLEARING	O.SYSTEM_MONITORING	O.TOE_ADMINISTRATION	O.TSF_SELF_TEST
FDP_IFC.1							
FDP_IFF.1	X						
FDP_RIP.2 FIA PMG EXT.1				X		v	
						X	
FIA_UIA_EXT.1						X	
FIA_UID.2							
FIA_UAU_EXT.2						X	
FIA_UAU.7						X	
FMT_MSA.1						X	
FMT_MSA.3	X					X	
FMT_MTD.1						X	
FMT_SMF.1						X	
FMT_SMR.1						X	
FPT_APW_EXT.1						X	
FPT_STM.1					X		
FPT_TST_EXT.1							X
FTA_SSL.4						X	
FTA_TAB.1		X					
FTP_TRP.1			X				

The inspection of Table 25 shows that:

- Each SFR traces back to at least one security objective;
- Each security objective for the TOE has at least one SFR tracing to it.

6.4.1.1 Justification of SFR tracing

The justification demonstrates that the SFRs address all security objectives of the TOE.

Table 26 SFR Tracing Justification

Objective	Rationale
O.DATA_FLOW_CONTROL	The SFRs, FDP_IFC.1, and FDP_IFF.1 meet this objective by ensuring the TOE mediates the flow of all information between clients and servers located on internal and external networks governed by the TOE. The TOE is required to identify the subject attributes and information attributes necessary to enforce the Virtual and Distributed Switch Information Flow Control SFP. The policy is defined by rules defining the conditions for which information is permitted or denied to flow. The SFR, FMT_MSA.3, ensures the TOE provides the capability for administrators to define default deny rules, though the default policy for the information flow control security rules is restrictive where no explicit rules exist until created and applied by an Authorized Administrator.
	The TOE enforces information flow policies on network traffic (both IPv4 and v6 and non-IP) received by the Nexus 5600 Series interfaces including any Nexus Layer 3 interface, VLAN interfaces, Physical Layer 3 interfaces, Layer 3 Ethernet subinterfaces, Layer 3 Ethernet port-channel interfaces, Layer 3 Ethernet port-channel subinterfaces, Tunnels, Management interfaces, Layer 2 interfaces, or Layer 2 Ethernet port-channel interfaces. The TOE makes an information flow decision to Permit traffic flow, Deny traffic flow, Redirect the traffic to an interface, Deny traffic flow and log a copy of the traffic, Disable the ingress interface, or Create DHCP binding table.
	Whenever an endpoint device attempts to send network traffic to the TOE protected network, the TOE verifies that the posture, or state, of the endpoint devices complies with the administratively configured security policies before the endpoint device can send network traffic to TOE protected resources. For endpoint devices that comply with the administratively configured policies, the TOE permits the network traffic to flow to the TOE protected resource in the network. For endpoint devices that do not comply with administratively configured security policies, the TOE either denies the traffic flow or quarantines the Traffic flow to access to the TOE protected network that is sufficient only for remediation. After remediation the TOE checks the posture of the device again.
O.DISPLAY_BANNER	The SFR, FTA_TAB.1 meets this objective by displaying an advisory notice and consent warning message regarding unauthorized use of the TOE.
O.PROTECTED_COMMUNICAT IONS	The SFRs, FCS_CKM.1, FCS_CKM.4, FCS_COP.1, FCS_SSH_EXT.1, FCS_RBG_EXT.1, FTP_TRP.1 meet this objective by ensuring the communications between the TOE and endpoints are secure by implementing the encryption protocols as defined in the SFRs and as specified by the RFCs.
O.RESIDUAL_INFORMATION_ CLEARING O.SYSTEM_MONITORING	The SFR, FDP_RIP.2 meets this objective by ensuring no left over user data from the previous transmission is included in the network traffic. The SFRs, FAU_GEN.1, FAU_GEN.2, FAU_STG.1, FPT_STM.1 meet this objective by auditing actions on the TOE. The audit records identify the user associated with the action/event, whether the action/event was successful or failed, the type of action/event, and the date/time the action/event occurred. The TOE writes audit events to NVRAM, DRAM

Objective	Rationale
	and flash. All log locations are protected from modification and deletion. Logs can only be cleared by an authorized administrator through the CLI. The logs can also be sent to a configured syslog server.
O.TOE_ADMINISTRATION	The SFRs, FIA_UIA_EXT.1, FIA_PMG_EXT.1, FIA_UAU_EXT.2, FIA_UID.2, FIA_UAU.7, FMT_MSA.1, FMT_MSA.3, FMT_MTD.1, FMT_SMF.1, FMT_SMR.1, FPT_APW_EXT.1, FTA_SSL.4 meet this objective by ensuring the TOE supports a password-based authentication mechanism with password complexity enforcement such as, strong passwords, password life-time constraints, providing current password when changing the password, obscured password feedback when logging in, and passwords are not stored in plaintext. The objective is further met by ensuring restrictive default values are enforced on the SFPs (authorization and flow control), that only Authorized Administrators can override the default values. The TOE provides the management and configuration features to securely manage the TOE and that those functions are restricted to the Authorized Administrator. In addition, the TOE provides the ability for an Authorized Administrator to exit or logoff an administrator session.
O.TSF_SELF_TEST	The SFR, FPT_TST_EXT.1 meets this objective by performing self-test to ensure the TOE is operating correctly and all functions are available and enforced.

6.5 Security objectives rationale

The security objectives rationale shows how the security objectives correspond to assumptions, threats, and organizational security policies and provide a justification of that tracing.

6.5.1 Tracing of security objectives to SPD

The tracing shows how the security objectives OT.* and OE.* trace back to assumptions A.*, threats T.*, and organizational security policies OSP.* defined by the SPD.

F.UNAUTHORIZED ACCESS A.NO_GENERAL_PURPOSE T.UNDETECTED_ACTIONS T.USER_DATA_REUSE A.TRUSTED_ADMIN P.ACCESS BANNER T. NET_TRAFFIC T.TSF_FAILURE A.PHYSICAL O.DATA_FLOW_CONTROL O.DISPLAY BANNER X X O.PROTECTED_COMMUNICATIONS O.RESIDUAL_INFORMATION_CLEARING X

Table 27 Tracing of security objectives to SPD

	A.NO_GENERAL_PURPOSE	A.PHYSICAL	A.TRUSTED_ADMIN	T. NET_TRAFFIC	T.TSF_FAILURE	T.UNAUTHORIZED_ACCESS	T.UNDETECTED_ACTIONS	T.USER_DATA_REUSE	P.ACCESS BANNER
O.SYSTEM_MONITORING							X		
O.TOE_ADMINISTRATION						X			
O.TSF_SELF_TEST					X				
OE.NO_GENERAL_PURPOSE	X								
OE.PHYSICAL		X							
OE.TRUSTED_ADMIN			X						

6.5.2 Justification of tracing

The justification demonstrates that the tracing of the security objectives to assumptions, threats, and OSPs is effective and all the given assumptions are upheld, all the given threats are countered, and all the given OSPs are enforced.

6.5.2.1 Tracing of threats and OSPs

Table 28 Threat and OSP Rationale

Objective	Rationale
O.DATA_FLOW_CONTROL	This security objective is necessary to counter the threat T.NET_TRAFFIC to ensure that information flow control policies are enforced to limit access to
	an attacker (unauthorized user) sending malicious traffic through/to the TOE.
O.DISPLAY_BANNER	This security objective is necessary to address the Organizational Security
	Policy P.ACCESS_BANNER to ensure an advisory notice and consent
	warning message regarding unauthorized use of the TOE is displayed before
	the session is established.
O.PROTECTED_COMMUNICA	This security objective is necessary to counter the threat:
TIONS	T.UNAUTHORIZED_ACCESS to ensure remote communications with the
	TOE are not compromised. O.PROTECTED_COMMUNICATIONS ensures
	that the administrator remote communications path is encrypted; therefore,
	providing a secured remote communications session to the TOE CLI
	preventing unauthorized users from viewing credentials or other TSF data
O DECIDITAL INCODMATION	passed in the session communications.
O.RESIDUAL_INFORMATION_ CLEARING	This security objective is necessary to counter the threat
CLEARING	T.USER_DATA_REUSE so that data traversing the TOE could inadvertently be sent to a user other than that intended by the sender of the original
	network traffic.
O.SYSTEM_MONITORING	This security objective is necessary to counter the
	T.UNDETECTED_ACTIONS to ensure activity is monitored so the security
	of the TOE is not compromised.
O.TOE_ADMINISTRATION	This security objective is necessary to counter the threat:
	T.UNAUTHORIZED_ACCESS to ensure administrators must identify and
	authenticate themselves before gaining access to the TOE's management
	interface.
O.TSF_SELF_TEST	This security objective is necessary to counter the threat T.TSF_FAILURE to
	ensure failure of mechanisms do not lead to a compromise in the TSF.

6.5.2.2 Tracing of assumptions

Table 29: Threat/Policies/TOE Objectives Rationale

Environment Objective	Rationale
OE.NO_GENERAL_PURPOSE	This security objective is necessary to address the assumption
	A.NO_GENERAL_PURPOSE by ensuring there are no general-purpose
	computing capabilities (e.g., the ability to execute arbitrary code or
	applications) capabilities on the TOE.
OE.PHYSICAL	This security objective is necessary to address the assumption
	A.PHYSICAL by ensuring the TOE and the data it contains is physically
	protected from unauthorized access.
OE.TRUSTED_ADMIN	This security objective is necessary to address the assumption
	A.TRUSTED_ADMIN by ensuring the administrators are non-hostile and
	follow all administrator guidance.

7 ANNEX A: KEY ZEROIZATION

7.1 Key Zeroization

The following table describes the FIPS 140-2 key zeroization referenced by FCS_CKM.4 provided by the TOE.

Table 30: TOE Key Zeroization

Name	Description	Zeroization
Diffie-Hellman Shared Secret	The value is zeroized after it has been given back to the consuming operation. The value is overwritten by 0's.	Automatically after completion of DH exchange. Overwritten with: 0x00
Diffie Hellman private exponent	The function returns the value to the RP and then calls the function to perform the zeroization of the generated key pair (p_dh_kepair) and then calls the standard Linux free (without the poisoning). These values are automatically zeroized after generation and once the value has been provided back to the actual consumer.	Zeroized upon completion of DH exchange. Overwritten with: 0x00
RADIUS secret	The function calls aaa_free_secret, which uses the poisoned free operation to zeroize the memory from the secret structure by overwriting the space with 0x0d and releasing the memory.	Zeroized using the following command: # no radius-server key Overwritten with: 0x0d
TACACS+ secret	The function calls aaa_free_secret, which uses the poisoned free operation to zeroize the memory from the secret structure by overwriting the space with 0x0d and releasing the memory.	Zeroized using the following command: # no tacacs-server key Overwritten with: 0x0d
SSH Private Key	Once the function has completed the operations requiring the RSA key object, the module over writes the entire object (no matter its contents) using memset. This overwrites the key with all 0's.	Zeroized using the following command: # crypto key zeroize rsa Overwritten with: 0x00
SSH Session Key	The results zeroized using the free operation with the poisoning mechanism to overwrite the values with 0x00. This is called by the ssh_close function when a session is ended.	Automatically when the SSH session is terminated. Overwritten with: 0x00

8 ANNEX B: REFERENCES

The following documentation was used to prepare this ST:

Table 31: References

Identifier	Description	
[CC_PART1]	Common Criteria for Information Technology Security Evaluation – Part 1: Introduction	
	and general model, dated September 2012, version 3.1, Revision 4, CCMB-2012-009-001	
[CC_PART2]	Common Criteria for Information Technology Security Evaluation – Part 2: Security	
	functional components, dated September 2012, version 3.1, Revision 4, CCMB-2012-009-002	
[CC_PART3]	Common Criteria for Information Technology Security Evaluation – Part 3: Security	
	assurance components, dated September 2012, version 3.1, Revision 4, CCMB-2012-009-003	
[CEM]	Common Methodology for Information Technology Security Evaluation – Evaluation	
	Methodology, dated September 2012, version 3.1, Revision 4, CCMB-2012-009-004	
[NDPP]	Protection Profile for Network Devices, version 1.1, June 8, 2012	
[800-38A]	NIST Special Publication 800-38A Recommendation for Block 2001 Edition	
	Recommendation for Block Cipher Modes of Operation Methods and Techniques December 2001	
[800-56A]	NIST Special Publication 800-56A, March, 2007	
[000 0011]	Recommendation for Pair-Wise Key Establishment Schemes Using Discrete Logarithm	
	Cryptography (Revised)	
[800-56B]	NIST Special Publication 800-56B Recommendation for Pair-Wise, August 2009	
	Key Establishment Schemes Using Integer Factorization Cryptography	
[FIPS 140-2]	FIPS PUB 140-2 Federal Information Processing Standards Publication	
	Security Requirements for Cryptographic Modules May 25, 2001	
[FIPS PUB 186-2]	FIPS PUB 186-2 Federal Information Processing Standards Publication 2000 January 27	
[FIPS PUB 186-3]	FIPS PUB 186-3 Federal Information Processing Standards Publication Digital Signature	
	Standard (DSS) June, 2009	
[FIPS PUB 198-1]	Federal Information Processing Standards Publication The Keyed-Hash Message	
	Authentication Code (HMAC) July 2008	
[800-90]	NIST Special Publication 800-90A Recommendation for Random Number Generation	
	Using Deterministic Random Bit Generators January 2012	
[FIPS PUB 180-3]	FIPS PUB 180-3 Federal Information Processing Standards Publication Secure Hash	
	Standard (SHS) October 2008	